


20th August Final Award Winners



Pos	No.	Driver/Co-Driver	Class	Vehicle	Total Time	Diff. Leader	Overall Pos
Overa	II Awa	rds					
1	C5	Jack ROWE/Alex LEE	RC5	Fiesta R2	0:28:28.5		1
Award	l - Clas	sses RC1 and RC2					
1	C11	Garry PEARSON/Laura MARSHALL	RC1	Nissan Micra Super 1000	0:31:58.8		6
Award	l - Clas	sses RC3 and RC4					
1	C2	Simon MOORE/Emma MORRISON	RC4	Renault Clio	0:29:04.6		2
2	C7	Alex PARPOTTAS/Chris DAVIES	RC4	Ford Fiesta	0:29:06.9	0:02.3	3
Award	l - Clas	ss RC5					
1	C14	Becky KIRVAN/Karen WATTS	RC5	Ford Fiesta ST	0:32:41.9		9













20th August Final Results



Pos	No.	Driver/Co-driver	Class	Class	Vehicle	Stage	Penalties	Total	Diff.
				Posn.		Times		Time	Leader
1	C5	Jack ROWE/Alex LEE	RC5	1	Fiesta R2	0:28:28.5		0:28:28.5	0.00.4
2		Simon MOORE/Emma MORRISON	RC4	1	Renault Clio	0:29:04.6		0:29:04.6	0:36.1
3		Alex PARPOTTAS/Chris DAVIES	RC4	2	Ford Fiesta	0:29:06.9		0:29:06.9	0:38.4
4		Phil SCHOLES/Bradley JOHNSON	RC4	3	Ford Fiesta	0:29:07.8		0:29:07.8	0:39.3
5	C8	Jamie BROWN/Craig BURGESS	RC4	4	Ford Fiesta ST	0:29:52.8		0:29:52.8	1:24.3
6		Garry PEARSON/Laura MARSHALL	RC1	1	Nissan Micra Super 1000 Vauxhall Corsa	0:31:58.8		0:31:58.8	3:30.3
7		Kevin VONDY/Nicholas KAIGHIN James SMITH/Joe CRUTTENDEN	RC2 RC1	1 2	Nissan Micra	0:32:06.7		0:32:06.7	3:38.2
8 9		Becky KIRVAN/Karen WATTS	RC5	2	Ford Fiesta ST	0:32:39.9 0:32:41.9		0:32:39.9 0:32:41.9	4:11.4 4:13.4
			RC3	1	Honda Civic	0:32:41.9		l I	
10	U12	Ruary MACLEOD/Neil THOMSON	RU3	1	Honda Civic	0:37:11.5		0:37:11.5	8:43.0



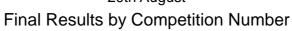








20th August





No.	Pos	Entrant	Class	Class	Vehicle	Stage	Penalties	Total	Diff.
		Driver/Co-driver		Posn.		Times		Time	Leader
		Driver/00-driver		1 0311.				Tillie	Leader
C1		Richard ARCHER/John CONNOR	RC5		Opel Corsa	Off road S			
C2	2	Simon MOORE/Emma MORRISON	RC4	1	Renault Clio	0:29:04.6		0:29:04.6	0:36.1
C3		Richard SYKES/Simon TAYLOR	RC5		Citroen C2R2 Max	Mechanica			
C5	1	Jack ROWE/Alex LEE	RC5	1	Fiesta R2	0:28:28.5		0:28:28.5	
C6	4	Phil SCHOLES/Bradley JOHNSON	RC4	3	Ford Fiesta	0:29:07.8		0:29:07.8	0:39.3
C7	3	Alex PARPOTTAS/Chris DAVIES	RC4	2	Ford Fiesta	0:29:06.9		0:29:06.9	0:38.4
C8	5	Jamie BROWN/Craig BURGESS	RC4	4	Ford Fiesta ST	0:29:52.8	•	0:29:52.8	1:24.3
C9		Tony SIMPSON/Stefan ARNDT	RC4		Ford Fiesta	Mechanica	al SS9		
C10	7	Kevin VONDY/Nicholas KAIGHIN	RC2	1	Vauxhall Corsa	0:32:06.7		0:32:06.7	3:38.2
C11	6	Garry PEARSON/Laura MARSHALL	RC1	1	Nissan Micra Super 1000	0:31:58.8		0:31:58.8	3:30.3
C12	10	Ruary MACLEOD/Neil THOMSON	RC3	1	Honda Civic	0:37:11.5		0:37:11.5	8:43.0
C14	9	Becky KIRVAN/Karen WATTS	RC5	2	Ford Fiesta ST	0:32:41.9		0:32:41.9	4:13.4
C15	8	James SMITH/Joe CRUTTENDEN	RC1	2	Nissan Micra	0:32:39.9		0:32:39.9	4:11.4
			1	1	İ	1		ı	











20th August Final Stage Times



No.	Driver	Class	SS 9	SS 10	SS 11	SS 12	Penalties
		s	lieve Gallion		ngford Lodg		
C1	Richard ARCHER	RC5	14:07.1	1:24.7	6:39.7	Off road S	2012
C2	Simon MOORE	RC4	14:07.1	7:57.8	6:41.2		
C3	Richard SYKES	RC5	13:39.6	7:35.0	Mechanic		
C5	Jack ROWE	RC5	14:16.5	7:34.9	6:37.1	0:00.0	
C6	Phil SCHOLES	RC4	14:10.3	7:40.6	7:04.4	0:00.0	
C7	Alex PARPOTTAS	RC4	14:25.1	7:54.6	6:47.2	0:00.0	
C8	Jamie BROWN	RC4	14:40.1	7:57.8	7:14.9	0:00.0	
C9	Tony SIMPSON	RC4	Mechanic		7.14.0	0.00.0	
C10	·	RC2	16:02.8	8:27.1	7:36.8	0:00.0	
C11	Garry PEARSON	RC1	15:53.3	8:30.6	7:34.9	0:00.0	
	Ruary MACLEOD	RC3	22:00.0	8:09.0	7:02.5	0:00.0	
C14		RC5	16:16.6	8:40.5	7:44.8	0:00.0	
C15	· ·	RC1	16:22.0	8:36.8	7:41.1	0:00.0	
013	James Own III	I.O.	10.22.0	0.50.0	7.41.1	0.00.0	

Issued at 18:30 on 20 August 2011









4 Results by Tynemouth Computer Services/N.E.Rally Services



20th August





Listed by Competition Number

Driver/Co-driver Class Vehicle			,	nents and Exclusions
	э.	Driver/Co-driver	Class	Vehicle

No.	Driver/Co-driver	Class	Vehicle	Stage	Reason
C1	Richard ARCHER/John CONNOR	RC5	Opel Corsa	12	Off road SS12
C3	Richard SYKES/Simon TAYLOR	RC5	Citroen C2R2 Max	11	Mechanical SS11
C9	Tony SIMPSON/Stefan ARNDT	RC4	Ford Fiesta	9	Mechanical SS9
"			1 0.0 1 100.0		
1					
1					
1					
1					
1					
1					
1					
1					
1					
	at 18:30 on 20 August 2011		5		namouth Computer Services/N E Pally Services



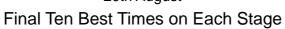








20th August





SS 9 Slieve Gallion 1 Sealed		SS 10 Lisnamuck 1 Sealed			SS [*]	SS 11 Langford Lodge 2 Sealed			SS 12 Tardree 2 Sealed		
No.	Driver	Time	No.	Driver	Time	No.	Driver	Time	No.	Driver	Time
C3	Sykes	13:39.6	C1	Archer	7:24.7	C5	Rowe	6:37.1			
C1	Archer	14:07.1	C5	Rowe	7:34.9	C1	Archer	6:39.7			
C5	Rowe	14:16.5	C3	Sykes	7:35.0	C2	Moore	6:41.2			
C6	Scholes	14:22.8	C6	Scholes	7:40.6	C7	Parpottas	6:47.2			
C7	Parpottas	14:25.1	C7	Parpottas	7:54.6	C12	MacLeod	7:02.5			
C2	Moore	14:25.6	C2=	Moore	7:57.8	C6	Scholes	7:04.4			
C8	Brown	14:40.1	C8=	Brown	7:57.8	C8	Brown	7:14.9			
C11	Pearson	15:53.3	C12	MacLeod	8:09.0	C11	Pearson	7:34.9			
C10	Vondy	16:02.8	C10	Vondy	8:27.1	C10	Vondy	7:36.8			
C14	Kirvan	16:16.6	C11	Pearson	8:30.6	C15	Smith	7:41.1			

Final Leading Positions after Each Stage

SS 9 Slieve Gallion 1 Sealed		SS 10 Lisnamuck 1 Sealed			SS 11 Langford Lodge 2 Sealed			SS 12 Tardree 2 Sealed			
No.	Driver	Total	No.	Driver	Total	No.	Driver	Total	No.	Driver	Total
C3	Sykes	0:13:39.6	C3	Sykes	0:21:14.6	C1	Archer	0:28:11.5	C5	Rowe	0:28:28.5
C1	Archer	0:14:07.1	C1	Archer	0:21:31.8	C5	Rowe	0:28:28.5	C2	Moore	0:29:04.6
C5	Rowe	0:14:16.5	C5	Rowe	0:21:51.4	C2	Moore	0:29:04.6	C7	Parpottas	0:29:06.9
C6	Scholes	0:14:22.8	C6	Scholes	0:22:03.4	C7	Parpottas	0:29:06.9	C6	Scholes	0:29:07.8
C7	Parpottas	0:14:25.1	C7	Parpottas	0:22:19.7	C6	Scholes	0:29:07.8	C8	Brown	0:29:52.8
C2	Moore	0:14:25.6	C2	Moore	0:22:23.4	C8	Brown	0:29:52.8	C11	Pearson	0:31:58.8
C8	Brown	0:14:40.1	C8	Brown	0:22:37.9	C11	Pearson	0:31:58.8	C10	Vondy	0:32:06.7
C11	Pearson	0:15:53.3	C11	Pearson	0:24:23.9	C10	Vondy	0:32:06.7	C15	Smith	0:32:39.9
C10	Vondy	0:16:02.8	C10	Vondy	0:24:29.9	C15	Smith	0:32:39.9	C14	Kirvan	0:32:41.9
C14	Kirvan	0:16:16.6	C14	Kirvan	0:24:57.1	C14	Kirvan	0:32:41.9	C12	MacLeod	0:37:11.5











20th August Final Stage Positions



Total number of fastest times, second fastest times etc.











20th August **Final Time Chart**



Competitors in order of time taken on each stage











20th August Final Stage Chart



Cumulative positions after each stage (including all additional penalties)







