


19th August Final Award Winners



Pos	No.	Driver/Co-Driver	Class	Vehicle	Total Time	Diff. Leader	Overall Pos
Overa	II Awar	rds					
1	C5	Jack ROWE/Alex LEE	RC5	Fiesta R2	0:41:39.4		1
Award	l - Clas	ses RC1 and RC2					
1	C11	Garry PEARSON/Laura MARSHALL	RC1	Nissan Micra Super 1000	0:44:42.4		3
Award	l - Clas	ses RC3 and RC4					
1	C8	Jamie BROWN/Craig BURGESS	RC4	Ford Fiesta ST	0:44:23.5		2
2	C12	Ruary MACLEOD/Neil THOMSON	RC3	Honda Civic	0:45:05.8	0:42.3	4
Award	l - Clas	s RC5					
1	СЗ	Richard SYKES/Simon TAYLOR	RC5	Citroen C2R2 Max	0:45:17.8		5













19th August Final Results



Pos	No.	Driver/Co-driver	Class	Class	Vehicle	Stage	Penalties	Total	Diff.
				Posn.		Times		Time	Leader
	_								
1	C5	Jack ROWE/Alex LEE	RC5	1	Fiesta R2	0:41:39.4		0:41:39.4	0.44.4
2	C8	Jamie BROWN/Craig BURGESS	RC4	1	Ford Fiesta ST	0:44:23.5		0:44:23.5	2:44.1
3		Garry PEARSON/Laura MARSHALL	RC1	1	Nissan Micra Super 1000	0:44:42.4		0:44:42.4	3:03.0
4		Ruary MACLEOD/Neil THOMSON	RC3	1	Honda Civic	0:45:05.8		0:45:05.8	3:26.4
5		Richard SYKES/Simon TAYLOR	RC5	2	Citroen C2R2 Max	0:45:17.8	0.40.0	0:45:17.8	3:38.4
6		Alex PARPOTTAS/Chris DAVIES	RC4	2	Ford Fiesta	0:46:05.3	0:10.0	0:46:15.3	4:35.9
7		James SMITH/Joe CRUTTENDEN	RC1	2	Nissan Micra	0:48:25.0		0:48:25.0	6:45.6
8		Kevin VONDY/Nicholas KAIGHIN	RC2	1	Vauxhall Corsa Ford Fiesta ST	0:49:19.5		0:49:19.5	7:40.1
9	C14	Becky KIRVAN/Karen WATTS	RC5	3	Ford Flesta ST	0:50:27.6		0:50:27.6	8:48.2



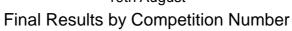








19th August





No.	Pos	Entrant	Class	Class	Vehicle	Stage	Penalties	Total	Diff.
		Driver/Co-driver		Posn.		Times		Time	Leader
C1		Richard ARCHER/John CONNOR	RC5		Opel Corsa	In ditch SS	22		
C2		Simon MOORE/Emma MORRISON	RC4		Renault Clio	Lost whee			
C3	5	Richard SYKES/Simon TAYLOR	RC5	2	Citroen C2R2 Max	0:45:17.8		0:45:17.8	3:38.4
C4		Matt EDWARDS/Sam COLLIS	RC2	_	MG ZR 586		ı al after SS2	0.40.17.0	0.00.4
C5	1	Jack ROWE/Alex LEE	RC5	1	Fiesta R2	0:41:39.4		0:41:39.4	
C6	•	Phil SCHOLES/Bradley JOHNSON	RC4	-	Ford Fiesta	Engine fire			
C7	6	Alex PARPOTTAS/Chris DAVIES	RC4	2	Ford Fiesta	0:46:05.3		0:46:15.3	4:35.9
C8	2	Jamie BROWN/Craig BURGESS	RC4	1	Ford Fiesta ST	0:44:23.5		0:44:23.5	2:44.1
C9		Tony SIMPSON/Stefan ARNDT	RC4		Ford Fiesta	1	tor after SS		
C10	8	Kevin VONDY/Nicholas KAIGHIN	RC2	1	Vauxhall Corsa	0:49:19.5		0:49:19.5	7:40.1
C11	3	Garry PEARSON/Laura MARSHALL	RC1	1	Nissan Micra Super 1000	0:44:42.4		0:44:42.4	3:03.0
C12	4	Ruary MACLEOD/Neil THOMSON	RC3	1	Honda Civic	0:45:05.8		0:45:05.8	3:26.4
C14	9	Becky KIRVAN/Karen WATTS	RC5	3	Ford Fiesta ST	0:50:27.6		0:50:27.6	8:48.2
C15	7	James SMITH/Joe CRUTTENDEN	RC1	2	Nissan Micra	0:48:25.0		0:48:25.0	6:45.6











19th August Final Stage Times



		01		00.0	00.4	00.5	000	D 141
No.	Driver	Class	SS 2 Glendun 1	SS 3	SS 4 Knockboy 2	SS 5	SS 6 Torr Head 2	Penalties
			Glendun 1	Torr Head 1		Glendun 2	Torr Head 2	
C1	Richard ARCHER	RC5	In ditch S	S2				
C2	Simon MOORE	RC4	8:38.9	8:17.9	7:33.9	8:43.8	Lost whe	el SS6
СЗ	Richard SYKES	RC5	8:25.8	8:27.7	1	9:00.4	11:58.6	
C4	Matt EDWARDS	RC2	8:35.7	l	al after SS			
C5	Jack ROWE	RC5	8:36.0	l	7:23.4	8:45.2	8:31.9	
C6	Phil SCHOLES	RC4	Engine fir					
C7	Alex PARPOTTAS	RC4	10:26.0	9:28.5	7:53.2	9:19.1	8:58.5	0:10.0
C8	Jamie BROWN	RC4	9:05.0	8:40.9	8:16.6	9:36.3	8:44.7	
C9	Tony SIMPSON	RC4	9:27.5	9:07.0	1	ctor after		
C10	Kevin VONDY	RC2	10:06.7	9:41.2	8:38.6	10:35.0	10:18.0	
C11	Garry PEARSON	RC1	9:34.1	8:45.2	1	9:26.9	8:53.4	
C12	Ruary MACLEOD	RC3	9:15.7	9:00.4	8:10.1	9:42.0	8:57.6	
	Becky KIRVAN	RC5	10:13.9	10:01.1	9:04.4	10:51.7	10:16.5	
C15	James SMITH	RC1	9:52.2	9:37.9	8:49.0	10:13.5	9:52.4	

Issued at 01:30 on 20 August 2011









Results by Tynemouth Computer Services/N.E.Rally Services



19th August Final Penalties



No.	Driver/Co-driver	Class	Control	Reason	Penalty	Total
C7	Alex PARPOTTAS/Chris DAVIES	RC4	TC3E	Late at TC3E	0:10.0	0:10.0
	<u>l</u>	L				











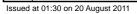
19th August





Listed by Competition Number 5 Retirements and Exclusions

No.	Driver/Co-driver	Class	Vehicle	Stage	Reason
C1	Richard ARCHER/John CONNOR	RC5	Opel Corsa	2	In ditch SS2
C2 C4	Simon MOORE/Emma MORRISON	RC4	Renault Clio	6	Lost wheel SS6
C6	Matt EDWARDS/Sam COLLIS Phil SCHOLES/Bradley JOHNSON	RC2 RC4	MG ZR 586 Ford Fiesta	3 2	Mechanical after SS2 Engine fire SS2
C9	Tony SIMPSON/Stefan ARNDT	RC4	Ford Fiesta	4	Gear selector after SS3
09	Tony Shir Solv-Stelan ARNOT	NO4	l old Flesta	4	Geal Selector after 333
1	I	l	i		i l













19th August



Final Ten Best Times on Each Stage

	SS 2 Glendu	n 1	;	SS 3 Torr Hea	d 1	;	SS 4 Knockboy 2			SS 5 Glendu	n 2	SS 6 Torr Head 2			
	Sealed		Sealed			Sealed				Sealed			Sealed		
No	No. Driver Time		No.	Driver	Time	No. Driver		Time	No.	No. Driver		No. Drive		Time	
C3	Sykes	8:25.8	C2	Moore	8:17.9	C5	Rowe	7:23.4	C2	Moore	Time 8:43.8	C5	Rowe	8:31.9	
C4	Edwards	8:35.7	C5	Rowe	8:22.9	C3	Sykes	7:25.3	C5	Rowe	8:45.2	C8	Brown	8:44.7	
C5	Rowe	8:36.0	C3	Sykes	8:27.7	C2	Moore	7:33.9	C3	Sykes	9:00.4	C11	Pearson	8:53.4	
C2	Moore	8:38.9	C8	Brown	8:40.9	C7	Parpottas	7:53.2	C7	Parpottas	9:19.1	C12	MacLeod	8:57.6	
C8	Brown	9:05.0	C11	Pearson	8:45.2	C11	Pearson	8:02.8	C11	Pearson	9:26.9	C7	Parpottas	8:58.5	
C12	MacLeod	9:15.7	C12	MacLeod	9:00.4	C12	MacLeod	8:10.1	C8	Brown	9:36.3	C15	Smith	9:52.4	
C9	Simpson	9:27.5	C9	Simpson	9:07.0	C8	Brown	8:16.6	C12	MacLeod	9:42.0	C14	Kirvan	10:16.5	
C11	Pearson	9:34.1	C7	Parpottas	9:28.5	C10	Vondy	8:38.6	C15	Smith	10:13.5	C10	Vondy	10:18.0	
C15	Smith	9:52.2	C15	Smith	9:37.9	C15	Smith	8:49.0	C10	Vondy	10:35.0	C3	Sykes	11:58.6	
C10	Vondy	10:06.7	C10	Vondy	9:41.2	C14	Kirvan	9:04.4	C14	Kirvan	10:51.7				

Final Leading Positions after Each Stage

	SS 2 Glendun 1 Sealed		SS 3 Torr Head 1 Sealed			SS 4 Knockboy 2 Sealed			SS 5 Glendun 2 Sealed			SS 6 Torr Head 2 Sealed		
No.	Driver	Total	No.	Driver	Total	No.	Driver	Total	No.	Driver	Total	No.	Driver	Total
NO.	Driver	iotai	NO.	Driver	Iotai	NO.	Driver	iotai	NO.	Driver	IOtal	NO.	Driver	Iotai
C3	Sykes	0:08:25.8	C3	Sykes	0:16:53.5	C3	Sykes	0:24:18.8	C5	Rowe	0:33:07.5	C5	Rowe	0:41:39.4
C4	Edwards	0:08:35.7	C2	Moore	0:16:56.8	C5	Rowe	0:24:22.3	C2	Moore	0:33:14.5	C8	Brown	0:44:23.5
C5	Rowe	0:08:36.0	C5	Rowe	0:16:58.9	C2	Moore	0:24:30.7	C3	Sykes	0:33:19.2	C11	Pearson	0:44:42.4
C2	Moore	0:08:38.9	C8	Brown	0:17:45.9	C8	Brown	0:26:02.5	C8	Brown	0:35:38.8	C12	MacLeod	0:45:05.8
C8	Brown	0:09:05.0	C12	MacLeod	0:18:16.1	C11	Pearson	0:26:22.1	C11	Pearson	0:35:49.0	C3	Sykes	0:45:17.8
C12	MacLeod	0:09:15.7	C11	Pearson	0:18:19.3	C12	MacLeod	0:26:26.2	C12	MacLeod	0:36:08.2	C7	Parpottas	0:46:15.3
C9	Simpson	0:09:27.5	C9	Simpson	0:18:34.5	C7	Parpottas	0:27:57.7	C7	Parpottas	0:37:16.8	C15	Smith	0:48:25.0
C11	Pearson	0:09:34.1	C15	Smith	0:19:30.1	C15	Smith	0:28:19.1	C15	Smith	0:38:32.6	C10	Vondy	0:49:19.5
C15	Smith	0:09:52.2	C10	Vondy	0:19:47.9	C10	Vondy	0:28:26.5	C10	Vondy	0:39:01.5	C14	Kirvan	0:50:27.6
C10	Vondy	0:10:06.7	C7	Parpottas	0:19:54.5	C14	Kirvan	0:29:19.4	C14	Kirvan	0:40:11.1			











19th August **Final Stage Positions**



Total number of fastest times, second fastest times etc.

No.	Driver	1	2	3	4	5	6	7	8	9	10	11	12	13	14	15
C5	Jack ROWE	2	2	1	-	-	-	-	-	-	-	-	-	-	-	-
C2	Simon MOORE	2	-	1	1	_	_	_	_	_	_	_	_	-	_	_
C3	Richard SYKES	1	1	2	_	_	_	_	_	1	_	_	_	_	_	_
C8	Jamie BROWN		1	-	1	1	1	1	_		_	_	_	-	_	_
C4																
	Matt EDWARDS	-	1	-	-	-	-	-	-	-	-	-	-	-	-	-
C11	Garry PEARSON	-	-	1	-	3	-	-	1	-	-	-	-	-	-	-
C7	Alex PARPOTTAS	-	-	-	2	1	-	-	1	-	-	-	1	-	-	-
C12	Ruary MACLEOD	-	-	-	1	-	3	1	-	-	-	-	-	-	-	-
C15	James SMITH	-	-	-	-	-	1	-	1	3	-	-	-	-	-	-
C9	Tony SIMPSON	-	-	-	-	-	-	2	-	-	-	-	-	-	-	-
C14	Becky KIRVAN	-	-	-	-	-	-	1	-	-	2	2	-	-	-	-
C10	Kevin VONDY	-	-	-	-	-	-	-	2	1	2	-	-	-	-	-











19th August **Final Time Chart**



Competitors in order of time taken on each stage

Posn			Stage		
	2	3	4	5	6
1 2 3 4 5 6 7 8 9 10 11 12	2 C3 C4 C5 C2 C8 C11 C15 C10 C14 C7	3 C2 C5 C3 C8 C11 C12 C9 C7 C15 C10 C14	4 C5 C3 C2 C7 C11 C12 C8 C10 C15 C14	5 C2 C5 C3 C7 C11 C8 C12 C15 C10 C14	6 C5 C8 C11 C12 C7 C15 C14 C10 C3

Issued at 01:30 on 20 August 2011









9 Results by Tynemouth Computer Services/N.E.Rally Services



19th August Final Stage Chart



Cumulative positions after each stage (including all additional penalties)

Issued at 01:30 on 20 August 2011









10 Results by Tynemouth Computer Services/N.E.Rally Services