


Bambino

Sorted on best lap time

Kirkistown Short Circuit Kart 0.706 miles

Qualifying 1 23/07/2022 10:50

Qualifying (5:00 Time) started at 11:20:34



Pos	No.	Name	Make	Best Tm	Diff	In Lap	Best Speed	2nd Best	2nd Lap
1	3	Ethan Robinson	Synergy	1:17.246		3	32.898	1:17.598	4
2	75	Callum McVeigh	Synergy	1:18.414	1.168	3	32.408	1:18.791	2

Results provisional until the conclusion of judicial and technical matters

Orbits

Chief Timekeeper: D.Bradfield

Printed: 23/07/2022 11:28:06

Clerk of the Course:

www.mylaps.com



Kirkistown Short Circuit Kart 0.706 miles Bambino 23/07/2022 10:50 Qualifying 1 Qualifying (5:00 Time) started at 11:20:34 Diff Lap Diff Time of Day Lap Tm Time of Day Lap (3) Ethan Robinson 11:24:40.161 11:25:57.407 1:17.635 +0.389 +0.352 11:27:15.005 (75) Callum McVeigh 11:24:38.700 11:25:57.114 1:18.791 +0.377 +0.502

Results provisional until the conclusion of judicial and technical matters

Orbits

Chief Timekeeper: D.Bradfield

Printed: 23/07/2022 18:57:59

Clerk of the Course:

www.mylaps.com



Bambino Kirkistown Short Circuit Kart 0.706 miles

Heat 1 (R7) 23/07/2022 11:55

Race (6:00 and 1 Laps) started at 12:27:35

88. W

1:17.246
3 Ethan Robinson

1
POLE POSITION

Results provisional until the conclusion of judicial and technical matters

Orbits

Chief Timekeeper: D.Bradfield

Clerk of the Course:

www.mylaps.com

Live timing available at timing.rhwright.co.uk



Sorted on Laps

Kirkistown Short Circuit Kart 0.706 miles

Heat 1 (R7)

Bambino

23/07/2022 11:55

Race (6:00 and 1 Laps) started at 12:27:35

Pos	No.	Name	Make	Laps	Total Tm	Best Tm	Best Speed	In Lap	Avg. Speed
1	3	Ethan Robinson	Synergy	6	7:30.808	1:12.902	34.858	4	33.822
2	75	Callum McVeigh	Synergy	6	7:42.275	1:15.382	33.711	5	32.983

Margin of VictoryAvg. SpeedBest Lap TmBest SpeedBest Lap by11.46733.8221:12.90234.8583 - Ethan Robinson

Results provisional until the conclusion of judicial and technical matters

Orbits

Chief Timekeeper: D.Bradfield

Live timing available at timing.rhwright.co.uk

Clerk of the Course:

www.mylaps.com



NI Karting Championship Bambino Kirkistown Short Circuit Kart 0.706 miles 23/07/2022 11:55 Heat 1 (R7) Race (6:00 and 1 Laps) started at 12:27:35 Diff Time of Day Lap Tm Time of Day Lap Lap (3) Ethan Robinson 1:14.084 +1.182 12:30:11.924 1:13.930 +1.028 12:31:25.854 1:12.902 12:32:38.756 12:33:52.511 12:35:06.731 +0.853 1:14.220 +1.318 (75) Callum McVeigh 1:20.670 1:15.600 +0.218 12:31:31.778 1:15.631 +0.249 12:32:47.409 12:34:02.791 +0.025 12:35:18.198

Results provisional until the conclusion of judicial and technical matters

Orbits

Chief Timekeeper: D.Bradfield

Clerk of the Course:

www.mylaps.com

Live timing available at timing.rhwright.co.uk



Sorted on Laps

Kirkistown Short Circuit Kart 0.706 miles

Heat 2 (R12)

Bambino

23/07/2022 13:24

Race (6:00 and 1 Laps) started at 14:15:57

Pos	No.	Name	Make	Laps	Total Tm	Best Tm	Best Speed	In Lap	Avg. Speed
1	3	Ethan Robinson	Synergy	6	8:16.413	1:20.753	31.469	3	30.715
2	75	Callum McVeigh	Synergy	6	8:20.984	1:20.760	31.467	3	30.435

 Margin of Victory
 Avg. Speed
 Best Lap Tm
 Best Speed
 Best Lap by

 4.571
 30.715
 1:20.753
 31.469
 3 - Ethan Robinson

Results provisional until the conclusion of judicial and technical matters

Orbits

Chief Timekeeper: D.Bradfield

Clerk of the Course:

www.mylaps.com



Bambino Kirkistown Short Circuit Kart 0.706 miles 23/07/2022 13:24 Heat 2 (R12) Race (6:00 and 1 Laps) started at 14:15:57 Time of Day Diff Time of Day Lap Tm Time of Day Lap Lap (3) Ethan Robinson 1:26.484 1:21.732 +0.979 14:18:47.274 14:20:08.027 1:20.753 +0.461 14:21:29.241 1:21.092 +0.339 14:22:50.333 +2.647 14:24:13.733 1:23.400 (75) Callum McVeigh 1 1:26.380 14:17:25.784 +1.153 1:20.760 14:20:08.457 +0.291 14:21:29.508 1:27.707 +6.947 14:24:18.304

Results provisional until the conclusion of judicial and technical matters

Orbits

Chief Timekeeper: D.Bradfield

Printed: 23/07/2022 18:58:27

Clerk of the Course:

www.mylaps.com



Bambino

Kirkistown Short Circuit Kart 0.706 miles

Final (R17) 23/07/2022 14:30

Race (7:00 and 1 Laps) started at 15:29:04

8888

3 Ethan Robinson

75 Callum McVeigh

POLE POSITION

Results provisional until the conclusion of judicial and technical matters

Orbits

www.mylaps.com

Chief Timekeeper: D.Bradfield

Clerk of the Course:

Live timing available at timing.rhwright.co.uk

Printed: 23/07/2022 19:03:12



Kirkistown Short Circuit Kart 0.706 miles

Race (7:00 and 1 Laps) started at 15:29:04

Bambino

Final (R17)

Tatal True Boot True Boot County Tuber Aug County

23/07/2022 14:30

Sorted on Laps

Pos	No.	Name	Make	Laps	Total Tm	Best Tm	Best Speed	In Lap	Avg. Speed
1	3	Ethan Robinson	Synergy	8	10:15.725	1:15.275	33.759	7	33.018
2	75	Callum McVeigh	Synergy	8	10:25.650	1:16.664	33.148	6	32.494

Margin of Victory	Avg. Speed	Best Lap Tm	Best Speed	Best Lap by
9.925	33.018	1:15.275	33.759	3 - Ethan Robinson

Results provisional until the conclusion of judicial and technical matters

Orbits

Chief Timekeeper: D.Bradfield



1:17.443

1:17.289

1:16.773

+0.779

+0.625

+0.413

+0.109

15:34:21.857

15:35:39.146

15:38:12.887

15:39:29.660

Bambino Kirkistown Short Circuit Kart 0.706 miles Final (R17) 23/07/2022 14:30 Race (7:00 and 1 Laps) started at 15:29:04 Diff Time of Day Lap Tm Time of Day Lap Lap (3) Ethan Robinson 1:16.593 +1.318 15:31:42.612 15:32:59.709 1:17.097 +1.822 +1.731 1:16.543 +1.268 15:35:33.258 15:36:48.968 1:15.710 +0.435 1:15.275 15:38:04.243 +0.217 15:39:19.735 (75) Callum McVeigh 1:21.316 +4.652 15:30:28.516 1:17.789 +1.125 15:31:46.305 15:33:04.414

Results provisional until the conclusion of judicial and technical matters

Orbits

Chief Timekeeper: D.Bradfield

Clerk of the Course:

www.mylaps.com



Honda Cadet Kirkistown Short Circuit Kart 0.706 miles

Heat 1 (R1) 23/07/2022 10:35

Race (8:00 and 1 Laps) started at 10:56:00

Results provisional until the conclusion of judicial and technical matters

Orbits

Chief Timekeeper: D.Bradfield

Clerk of the Course:

www.mylaps.com

Live timing available at timing.rhwright.co.uk



Honda Cadet

Sorted on Laps

Kirkistown Short Circuit Kart 0.706 miles

Heat 1 (R1) 23/07/2022 10:35

Race (8:00 and 1 Laps) started at 10:56:00

Pos	No.	Name	Make	Laps	Total Tm	Best Tm	Best Speed	In Lap	Avg. Speed
1	29	Noah McFarlane	Tony Kart Cadet	9	9:27.246	1:02.550	40.627	4	40.320
2	17	Charlie Condy	Tony Kart REDSPEED	9	9:27.326	1:02.549	40.628	6	40.314
3	18	Archie Condy	Synergy	9	9:27.471	1:02.441	40.698	7	40.304
4	36	Declan Noble	Tony Kart	9	9:36.881	1:03.571	39.975	8	39.646
5	11	Ryan Arthur	Project One P1	9	9:42.692	1:03.591	39.962	8	39.251
6	99	Travis Bailie	Synergy	9	9:46.673	1:04.723	39.263	9	38.985
7	54	Max Colbert	Phoenix	9	9:52.725	1:05.005	39.093	5	38.586

Margin of Victory	Avg. Speed	Best Lap Tm	Best Speed	Best Lap by
0.080	40.320	1:02.441	40.698	18 - Archie Condy

Results provisional until the conclusion of judicial and technical matters

Orbits

Chief Timekeeper: D.Bradfield

Clerk of the Course:

www.mylaps.com



Honda Cadet Kirkistown Short Circuit Kart 0.706 miles Heat 1 (R1) 23/07/2022 10:35 Race (8:00 and 1 Laps) started at 10:56:00 Lap Lap Tm Time of Day Diff Time of Day Lap Time of Day Lap Lap Tm 1:05.307 +0.302 11:03:42.118 1:05.542 +0.537 11:04:47.660 (29) Noah McFarlane +0.727 11:05:53.392 1:05.732 1:03.558 +1.008 10:58:08.426 10:59:11.427 +0.451 11:00:13.977 +0.168 11:01:16.695 1:02.767 +0.217 11:02:19.462 +0.078 11:03:22.090 1:02.754 +0.204 11:04:24.844 +0.519 11:05:27.913 1:03.069 (17) Charlie Condy 1:04.356 10:57:05.450 1:02.816 +0.267 10:59:11.520 1:02.611 +0.062 11:00:14.131 +0.378 1:02.549 11:02:19.607 1:02.647 +0.098 11:03:22.254 11:04:24.970 +0.167 1:03.023 +0.474 11:05:27.993 (18) Archie Condy 1:04.112 +1.67 10:57:05.013 1:03.875 +1.434 10:58:08.888 10:59:11.853 1:02.965 +0.524 1:02.778 +0.337 11:00:14.631 1:02.791 +0.350 11:01:17.422 +0.338 11:02:20.201 1:02.441 11:03:22.642 1:02.626 +0.185 11:04:25.268 1:02.870 +0.429 11:05:28.138 (36) Declan Noble 1:04.99 1:04.220 +0.649 10:58:10.343 1:04.296 +0.725 10:59:14.639 1:04.033 +0.462 11:00:18.672 1:04.027 +0.456 11:01:22.699 1:03.868 +0.297 11:02:26.567 1:03.746 11:03:30.313 +0.175 11:04:33.884 1:03.664 +0.093 11:05:37.548 (11) Ryan Arthur 1:06.136 10:57:07.532 10:58:12.473 1:04.941 +1.350 1:04.992 +1.401 10:59:17.465 1:05.065 +1.474 11:00:22.530 1:05.114 +1.523 11:01:27.644 1:04.109 +0.518 11:02:31.753 1:04.230 +0.639 11:03:35.983 11:04:39.574 1:03.591 +0.194 11:05:43.359 (99) Travis Bailie 1:06.062 1:05.075 +0.352 10:58:12.415 1:05.005 10:59:17.420 +0.282 1:05.031 +0.308 11:00:22.451 1:05.111 +0.388 11:01:27.562 11:02:32.451 1:04.889 +0.166 +0.075 11:03:37.249 1:05.368 +0.645 11:04:42.617 11:05:47.340 1:04.723 (54) Max Colbert 1:08.772 +3.76 10:57:10.168 +1.033 1:05.425 +0.420 10:59:21.631 1:05.057 +0.052 11:00:26.688 1:05.005

Results provisional until the conclusion of judicial and technical matters

11:02:36.811

+0.113

Orbits

Chief Timekeeper: D.Bradfield

Printed: 23/07/2022 18:58:49

Clerk of the Course:

www.mylaps.com



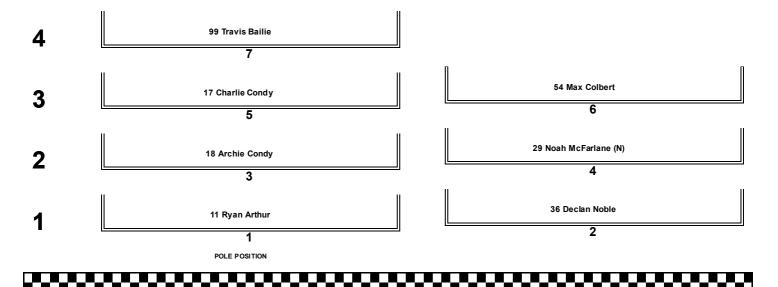
Honda Cadet

Kirkistown Short Circuit Kart 0.706 miles

Heat 2 (R5)

23/07/2022 11:35

Race (8:00 and 1 Laps) started at 11:59:52



Results provisional until the conclusion of judicial and technical matters

Orbits

Chief Timekeeper: D.Bradfield

Clerk of the Course:

www.mylaps.com

Live timing available at timing.rhwright.co.uk



Honda Cadet

Sorted on Laps

Kirkistown Short Circuit Kart 0.706 miles

Heat 2 (R5) 23/07/2022 11:35

Race (8:00 and 1 Laps) started at 11:59:52

Pos	No.	Name	Make	Laps	Total Tm	Best Tm	Best Speed	In Lap	Avg. Speed
1	18	Archie Condy	Synergy	9	9:07.265	1:00.416	42.062	3	41.792
2	29	Noah McFarlane (N)	Tony Kart Cadet	9	9:19.194	1:01.538	41.295	7	40.900
3	99	Travis Bailie	Synergy	9	9:19.324	1:01.226	41.506	7	40.891
4	17	Charlie Condy	Tony Kart REDSPEED	9	9:19.452	1:01.533	41.299	7	40.881
5	36	Declan Noble	Tony Kart	9	9:19.668	1:01.033	41.637	7	40.866
6	11	Ryan Arthur	Project One P1	9	9:21.072	1:01.682	41.199	4	40.763
7	54	Max Colbert	Phoenix	9	9:28.087	1:02.436	40.702	2	40.260

Margin of Victory	Avg. Speed	Best Lap Tm	Best Speed	Best Lap by	
11 929	41 792	1:00 416	42 062	18 - Archie Condy	

Results provisional until the conclusion of judicial and technical matters

Orbits

Chief Timekeeper: D.Bradfield

Clerk of the Course:

www.mylaps.com



Kirkistown Short Circuit Kart 0.706 miles Honda Cadet 23/07/2022 11:35 Heat 2 (R5) Race (8:00 and 1 Laps) started at 11:59:52

ар	Lap Tm	Diff	Time of Day
Archie	e Condy		
1	1:01.871	+1.455	12:00:55.670
2	1:00.849	+0.433	12:01:56.519
3	1:00.416		12:02:56.935
4	1:00.464	+0.048	12:03:57.399
5	1:00.443	+0.027	12:04:57.842
6	1:00.466	+0.050	12:05:58.308
7	1:00.677	+0.261	12:06:58.985
8	1:00.474	+0.058	12:07:59.459
9	1:00.631	+0.215	12:09:00.090
Ü		. 0.2.10	12.00.00.00
(29) Noah	McFarlane (N)		
1	1:03.161	+1.623	12:00:57.022
2	1:01.827	+0.289	12:01:58.849
3	1:02.169	+0.631	12:03:01.018
4	1:01.801	+0.263	12:04:02.819
5	1:02.131	+0.593	12:05:04.950
6	1:01.652	+0.114	12:06:06.602
7	1:01.538		12:07:08.140
8	1:01.634	+0.096	12:08:09.774
9	1:02.245	+0.707	12:09:12.019
3		. 5.7 07	.2.002.010
(99) Travis	Bailie		
1	1:04.022	+2.796	12:00:58.260
2	1:01.947	+0.721	12:02:00.207
3	1:01.473	+0.247	12:03:01.680
4	1:01.515	+0.289	12:04:03.195
5	1:02.666	+1.440	12:05:05.861
6	1:01.279	+0.053	12:06:07.140
7	1:01.279	. 0.000	12:07:08.366
		.0.564	
8	1:01.787	+0.561	12:08:10.153
9	1:01.996	+0.770	12:09:12.149
(17) Charli	ie Condv		
1	1:03.283	+1.750	12:00:57.171
2	1:01.790	+0.257	12:01:58.961
3			
	1:02.141	+0.608	12:03:01.102
4	1:01.810	+0.277	12:04:02.912
5	1:02.126	+0.593	12:05:05.038
6	1:01.646	+0.113	12:06:06.684
7	1:01.533		12:07:08.217
8	1:02.127	+0.594	12:08:10.344
9	1:01.933	+0.400	12:09:12.277
(36) Decla			
1	1:04.107	+3.074	12:00:57.876
2	1:01.180	+0.147	12:01:59.056
3	1:02.211	+1.178	12:03:01.267
4	1:01.718	+0.685	12:04:02.985
5	1:03.009	+1.976	12:05:05.994
6	1:01.438	+0.405	12:06:07.432
7	1:01.033		12:07:08.465
8	1:01.955	+0.922	12:08:10.420
9	1:02.073	+1.040	12:09:12:493
ŭ			
(11) Ryan	Arthur		
1	1:04.003	+2.321	12:00:57.777
2	1:01.952	+0.270	12:01:59.729
3	1:01.745	+0.063	12:03:01.474
_	1:01.682	. 0.000	
4		+1 714	12:04:03.156
5	1:03.396	+1.714	12:05:06.552
6	1:01.859	+0.177	12:06:08.411
7	1:01.851	+0.169	12:07:10.262
8	1:01.746	+0.064	12:08:12.008
9	1:01.889	+0.207	12:09:13.897
(54) Max (Colhert		
(J4) IVIAX (1:04.544	+2.108	12:00:58.646
2	1:02.436		12:02:01.082
		+0.670	
3	1:03.114	+0.678	12:03:04.196
4	1:02.916	+0.480	12:04:07.112
5	1:03.107	+0.671	12:05:10.219
	1:02.532	+0.096	12:06:12.751

Results provisional until the conclusion of judicial and technical matters

Orbits

Chief Timekeeper: D.Bradfield

Clerk of the Course:

www.mylaps.com

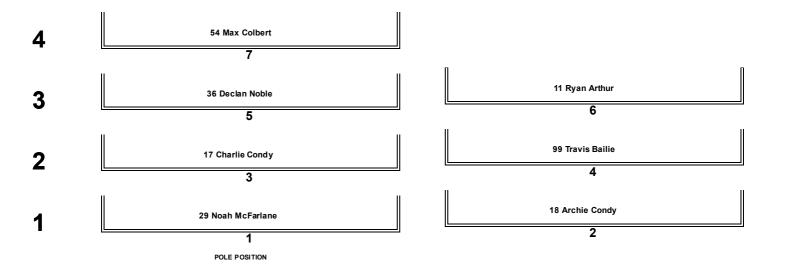
Printed: 23/07/2022 18:58:59



Honda Cadet Kirkistown Short Circuit Kart 0.706 miles

Pre-Final (R10) 23/07/2022 13:00

Race (9:00 and 1 Laps) started at 13:48:18



Results provisional until the conclusion of judicial and technical matters

Orbits

Chief Timekeeper: D.Bradfield

Printed: 23/07/2022 19:03:53

Clerk of the Course:

www.mylaps.com

Live timing available at timing rhwright.co.uk



Sorted on Laps

Honda Cadet Kirkistown Short Circuit Kart 0.706 miles

Pre-Final (R10) 23/07/2022 13:00

Race (9:00 and 1 Laps) started at 13:48:18

Pos	No.	Name	Make	Laps	Total Tm	Best Tm	Best Speed	In Lap	Avg. Speed
1	17	Charlie Condy	Tony Kart REDSPEED	10	10:38.934	1:02.639	40.570	6	39.773
2	36	Declan Noble	Tony Kart	10	10:42.141	1:03.082	40.285	7	39.574
3	18	Archie Condy	Synergy	10	10:42.313	1:02.793	40.470	4	39.564
4	99	Travis Bailie	Synergy	10	10:54.093	1:04.268	39.541	4	38.851
5	11	Ryan Arthur	Project One P1	10	10:54.210	1:04.386	39.469	4	38.844
6	54	Max Colbert	Phoenix	9	10:32.541	1:04.343	39.495	6	36.158
7	29	Noah McFarlane	Tony Kart Cadet	5	5:20.211	1:02.780	40.478	4	39.681

Margin of Victory	Avg. Speed	Best Lap Tm	Best Speed	Best Lap by	
3 207	39 773	1.02 639	40 570	17 - Charlie Condy	

Results provisional until the conclusion of judicial and technical matters

Orbits

Chief Timekeeper: D.Bradfield

Clerk of the Course:

www.mylaps.com



Honda Cadet Kirkistown Short Circuit Kart 0.706 miles Pre-Final (R10) 23/07/2022 13:00 Race (9:00 and 1 Laps) started at 13:48:18 Lap Lap Tm Time of Day Diff Time of Day Lap Time of Day Lap Lap Tm 1:03.934 13:50:29.180 1:03.362 +0.582 13:51:32.542 (17) Charlie Condy 1:02.780 13:52:35.322 13:53:38.860 1:04.995 +2.356 13:50:31.938 1:02.922 +0.283 13:51:34.860 +0.039 13:52:37.538 1:02.741 +0.102 13:53:40.279 13:54:42.918 1:02.639 13:55:45.976 +0.419 1:03.898 +1.259 13:56:49.874 +0.911 13:57:53.424 1:03.550 +1.520 13:58:57.583 (36) Declan Noble 1:05.618 +2.536 13:50:32.867 1:04.384 +1.302 13:51:37.251 13:52:40.516 +0.183 1:03.086 +0.004 13:53:43.602 1:03.652 +0.570 13:54:47.254 13:55:50.336 1:03.082 +0.243 13:56:53.661 1:03.342 +0.260 13:57:57.003 13:59:00.790 1:03.787 +0.705 (18) Archie Condy 1:04.522 1:03.698 +0.905 13:50:29.317 1:03.644 +0.851 13:51:32.961 1:02.793 13:52:35.754 +0.536 13:53:39.083 1:03.528 +0.735 13:54:42.611 1:03.212 +0.419 13:55:45.823 1:08.675 +5.882 13:56:54.498 1:03.386 +0.593 13:57:57.884 10 1:03.078 +0.285 13:59:00.962 (99) Travis Bailie 13:49:26.877 1:05.723 +1.455 13:50:32.600 1:05.513 +1.245 13:51:38.113 13:52:42.381 1:04.268 +0.233 13:53:46.882 1:04.730 +0.462 13:54:51.612 1:04.497 +0.229 13:55:56.109 1:05.562 +1.294 13:57:01.671 1:05.388 +1.120 13:58:07.059 +1.415 13:59:12.742 10 1:05.683

Results provisional until the conclusion of judicial and technical matters

+1.181

+1.309

+1.348

+0.462

+0.499

+0.290

+0.150

+0.985

+1.253

+1.157

+0.567

+0.197

+0.497

+0.916

+1.683

+1 416

13:49:27.089

13:50:32.784

13:51:38.518 13:52:42.904

13:53:47.752

13:54:52.637

13:55:57.313

13:57:01.849

13:58:07.220 13:59:12.859

13:49:27.851

13:50:33.351

13:51:38.261

13:52:42.801

13:53:47.641

13:54:51.984

13:55:57.243

13:57:45.164

13:58:51.190

13:49:25.246

Orbits

Chief Timekeeper: D.Bradfield

Live timing available at timing.rhwright.co.uk

Clerk of the Course:

Printed: 23/07/2022 18:59:09

(11) Ryan Arthur

10

(54) Max Colbert

(29) Noah McFarlane

1:05.695

1:05.734

1:04.386

1:04.885

1:04.676 1:04.536

1:05.371

1:05.639

1:05.885

1:05.500

1:04.910

1:04.540

1:04.343

1:05.259

1:06.026

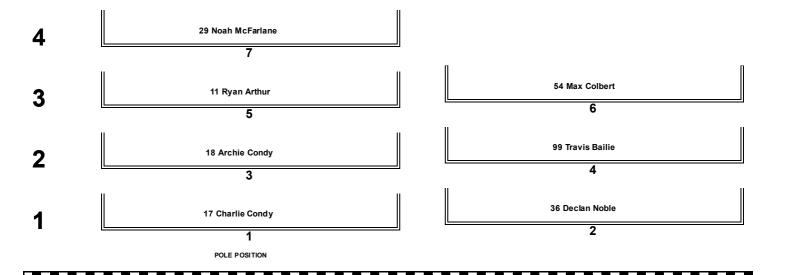
1:04.196



Honda Cadet Kirkistown Short Circuit Kart 0.706 miles

Final (R15) 23/07/2022 14:00

Race (10:00 and 1 Laps) started at 14:58:02



Results provisional until the conclusion of judicial and technical matters

Orbits

Chief Timekeeper: D.Bradfield

Clerk of the Course:

www.mylaps.com

Live timing available at timing.rhwright.co.uk



Honda Cadet

Final (R15)

Sorted on Laps **NI Karting Championship**

Kirkistown Short Circuit Kart 0.706 miles 23/07/2022 14:00

Race (10:00 and 1 Laps) started at 14:58:02

Pos	No.	Name	Make	Laps	Total Tm	Best Tm	Best Speed	In Lap	Avg. Speed
1	17	Charlie Condy	Tony Kart REDSPEED	11	11:31.199	1:01.851	41.086	7	40.442
2	18	Archie Condy	Synergy	11	11:39.998	1:02.867	40.422	3	39.934
3	36	Declan Noble	Tony Kart	11	11:43.761	1:02.606	40.591	3	39.720
4	11	Ryan Arthur	Project One P1	11	11:50.386	1:03.591	39.962	11	39.350
5	54	Max Colbert	Phoenix	11	11:51.558	1:03.595	39.960	11	39.285
6	99	Travis Bailie	Synergy	11	12:01.147	1:04.112	39.638	3	38.763
Not clas	sified								
DQ	29	Noah McFarlane	Tony Kart Cadet	11	11:31.122	1:02.031	40.967	3	40.447

Announcements

Kart 29 disqualified MSUK regulation C3.1.1

Margin of Victory	Avg. Speed	Best Lap Tm	Best Speed	Best Lap by
8.799	40.442	1:01.851	41.086	17 - Charlie Condy

Results provisional until the conclusion of judicial and technical matters

Chief Timekeeper: D.Bradfield

Printed: 23/07/2022 15:40:15

Clerk of the Course:

www.mylaps.com



Honda Cadet

Final (R15) 23/07/2022 14:00 Race (10:00 and 1 Laps) started at 14:58:02 Lap Lap Tm Time of Day Diff Time of Day Lap Time of Day Lap Lap Tm 1:04.551 15:06:49.592 +0.439 1:04.571 +0.459 15:07:54.163 (17) Charlie Condy 10 1:04.913 +0.801 15:08:59.076 1:04.921 +0.809 15:10:03.997 1:02.781 +0.930 15:00:10.817 +0.471 15:01:13.139 1:02.322 +0.756 15:02:15.746 (29) Noah McFarlane 1:03.219 +1.368 15:03:18.965 1:02.787 +0.756 15:00:11.791 15:04:21.699 1:02.734 +0.883 15:05:23.550 1:02.031 15:01:13.822 1:01.851 +0.546 15:02:16.399 +1.508 15:06:26.909 1:02.492 +0.461 15:03:18.891 1:02.725 +0.874 15:07:29.634 +0.201 6 1:02.181 +0.150 15:04:21.072 1:02.355 +0.324 15:05:23.427 11 1:02.363 +0.512 15:09:34.049 1:02.817 +0.786 15:06:26.244 1:02.604 +0.573 15:07:28.848 (18) Archie Condy 1:02.672 +0.641 15:08:31.520 10 1:03.442 14:59:08.913 1:02.452 +0.421 15:09:33.972 1:04.297 +1.430 15:00:13.210 15:01:16.077 +0.661 15:02:19.605 1:03.283 +0.416 15:03:22.888 +0.260 15:04:26.015 1:03.397 +0.530 15:05:29.412 1:03.251 +0.384 15:06:32.663 15:07:36.374 1:03.711 +0.844 10 1:03.016 +0.149 15:08:39.390 11 1:03.458 +0.591 15:09:42.848 (36) Declan Noble 1:03.290 14:59:08.547 +6.408 15:00:17.561 1:02.606 15:01:20.167 1:03.665 +1.059 15:02:23.832 1:04.082 +1.476 15:03:27.914 1:02.948 +0.342 15:04:30.862 1:03.340 +0.734 15:05:34.202 1:02.930 +0.324 15:06:37.132 1:03.211 +0.605 15:07:40.343 10 1:02.985 +0.379 15:08:43.328 +0.677 15:09:46.611 1:03.283 (11) Ryan Arthur 14:59:10.931 1:04.554 +0.963 15:00:15.485 1:04.055 +0.464 15:01:19.540 1:04.185 +0.594 15:02:23.725 1:04.303 +0.712 15:03:28.028 1:04.928 +1.337 15:04:32.956 1:04.097 +0.506 15:05:37.053 1:04.047 +0.456 15:06:41.100 1:04.421 +0.830 15:07:45.521 1:04.124 15:08:49.645 10 +0.533 1:03.591 15:09:53.236 (54) Max Colbert 1:05.61 1:04.372 +0.777 15:00:15.820 1:04.169 +0.574 15:01:19.989

Kirkistown Short Circuit Kart 0.706 miles

Results provisional until the conclusion of judicial and technical matters

Orbits

Chief Timekeeper: D.Bradfield

1:04.478

1:03.992

1:05.551

1:05.383

1:03.792

1:03.893

1:03.595

1:05.505

1:04.401

1:04.112

1:04.283

1:11.232

11

+0.883

+0.397

+1.956

+1.788

+0.197

+0.298 +0.140

+0.289

+0 129

+0.171

+1.831

+7.120

15:02:24.467

15:03:28.459 15:04:34.010

15:05:39.393

15:06:43.185 15:07:47.078

15:08:50.813

15:09:54.408

14:59:10.829 15:00:15.230

15:02:23:583

15:03:27.866

15:05:45.041

Clerk of the Course:

www.mylaps.com

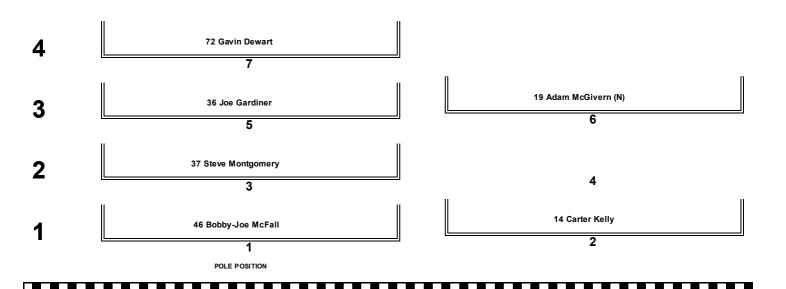
Printed: 23/07/2022 18:59:20



Junior Max Kirkistown Short Circuit Kart 0.706 miles

Heat 1 (R2) 23/07/2022 10:45

Race (8:00 and 1 Laps) started at 11:08:54



Results provisional until the conclusion of judicial and technical matters

Orbits

Chief Timekeeper: D.Bradfield

Clerk of the Course:

www.mylaps.com

Live timing available at timing.rhwright.co.uk



Junior Max

Heat 1 (R2)

Sorted on Laps

23/07/2022 10:45

Race (8:00 and 1 Laps) started at 11:08:54

Pos	No.	Name	Make	Laps	Total Tm	Best Tm	Best Speed	In Lap	Avg. Speed
1	46	Bobby-Joe McFall	Tony Kart	10	9:25.019	56.024	45.360	7	44.976
2	14	Carter Kelly	Redspeed Rx	10	9:31.291	56.322	45.120	10	44.482
3	36	Joe Gardiner	Tony Kart	10	9:35.690	56.431	45.033	10	44.143
4	72	Gavin Dewart	Tony Kart 401 OTK	10	9:53.955	55.527	45.766	10	42.785
5	19	Adam McGivern (N)	Tony Kart	10	9:58.845	58.719	43.278	5	42.436
6	37	Steve Montgomery	Kosmic Mercury R	9	10:08.965	57.304	44.347	6	37.557

Kirkistown Short Circuit Kart 0.706 miles

 Margin of Victory
 Avg. Speed
 Best Lap Tm
 Best Speed
 Best Lap by

 6.272
 44.976
 55.527
 45.766
 72 - Gavin Dewart

Results provisional until the conclusion of judicial and technical matters

Orbits

Chief Timekeeper: D.Bradfield

Clerk of the Course:

www.mylaps.com



Junior Max

Heat 1 (R2)

Race (8:00 and 1 Laps) started at 11:08:54

Lap Lap Tm Diff Time of Day

Lap	Lap Tm	Diff	Time of Day
S) Bobby	y-Joe McFall		
1	57.400	+1.376	11:09:52.642
2	57.291	+1.267	11:10:49.933
3	56.770	+0.746	11:11:46.703
4	56.265	+0.241	11:12:42.968
5	56.292	+0.268	11:13:39.260
6	56.079	+0.055	11:14:35.339
7	56.024		11:15:31.363
8	56.053	+0.029	11:16:27.416
9	56.124	+0.100	11:17:23.540
10	56.114	+0.090	11:18:19.654
(14) Carter	- Kelly		
1	58.600	+2.278	11:09:54.325
2	57.265	+0.943	11:10:51.590
3	56.988	+0.666	11:11:48.578
4	56.872	+0.550	11:12:45.450
5	57.197	+0.875	11:13:42.647
6	56.685	+0.363	11:14:39.332
7			
	56.931	+0.609	11:15:36.263
8	56.713	+0.391	11:16:32.976
9 10	56.628 56.322	+0.306	11:17:29.604 11:18:25.926
			11.10.20.020
(36) Joe G			
1 -	59.870	+3.439	11:09:55.987
2	57.781	+1.350	11:10:53.768
3	57.487	+1.056	11:11:51.255
4	57.722	+1.291	11:12:48.977
5	57.384	+0.953	11:13:46.361
6	57.179	+0.748	11:14:43.540
7	56.793	+0.362	11:15:40.333
8	57.012	+0.581	11:16:37.345
9	56.549	+0.118	11:17:33.894
10	56.431	10.110	11:18:30.325
(72) Gavin			11.00 == 101
1	59.072	+3.545	11:09:55.134
2	56.508	+0.981	11:10:51.642
3	1:21.003	+25.476	11:12:12.645
4	56.668	+1.141	11:13:09.313
5	56.161	+0.634	11:14:05.474
6	55.893	+0.366	11:15:01.367
7	55.856	+0.329	11:15:57.223
8	56.002	+0.475	11:16:53.225
9	59.838	+4.311	11:17:53.063
		14.511	
10	55.527		11:18:48.590
(19) Adam	McGivern (N)		
1	1:00.896	+2.177	11:09:57.525
2	59.661	+0.942	11:10:57.186
3	59.555	+0.836	11:11:56.741
4	59.335	+0.616	11:12:56.076
5	58.719		11:13:54.795
6	58.887	+0.168	11:14:53.682
7	58.858	+0.100	11:15:52.540
8	59.235	+0.516	11:16:51.775
9	1:02.287	+3.568	11:17:54.062
10	59.418	+0.699	11:18:53.480
(37) Steve	Montgomery		
1	58.878	+1.574	11:09:54.766
2	57.898	+0.594	11:10:52.664
3	1:42.403	+45.099	11:12:35.067
4	57.477	+0.173	11:13:32.544
5	57.815	+0.173	
		10.011	11:14:30.359
6	57.304		11:15:27.663
7	58.280	+0.976	11:16:25.943
	1:39.914	+42.610	11:18:05.857
8			
8 9	57.743	+0.439	11:19:03.600

Results provisional until the conclusion of judicial and technical matters

Orbits

Chief Timekeeper: D.Bradfield

Printed: 23/07/2022 18:59:32

Clerk of the Course:

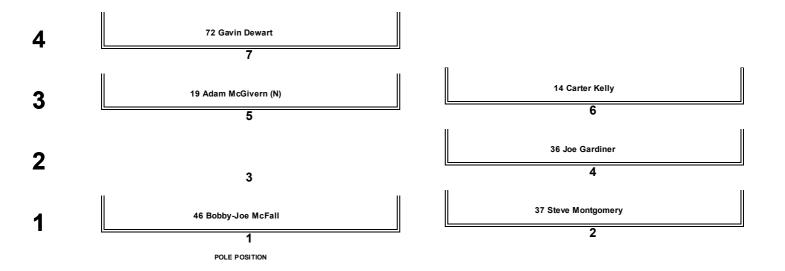
www.mylaps.com



Junior Max Kirkistown Short Circuit Kart 0.706 miles

Heat 2 (R6) 23/07/2022 11:45

Race (8:00 and 0 Laps) started at 12:13:52



Results provisional until the conclusion of judicial and technical matters

Orbits

Chief Timekeeper: D.Bradfield

Clerk of the Course:

www.mylaps.com

Live timing available at timing.rhwright.co.uk

Printed: 23/07/2022 19:06:02



Junior Max

Heat 2 (R6)

Sorted on Laps

Kirkistown Short Circuit Kart 0.706 miles
23/07/2022 11:45

Race (8:00 and 0 Laps) started at 12:13:52

Pos	No.	Name	Make	Laps	Total Tm	Best Tm	Best Speed	In Lap	Avg. Speed
1	46	Bobby-Joe McFall	Tony Kart	10	8:51.156	51.509	49.336	10	47.844
2	72	Gavin Dewart	Tony Kart 401 OTK	10	9:04.617	53.187	47.779	3	46.661
3	14	Carter Kelly	Redspeed Rx	10	9:10.941	53.689	47.333	3	46.125
4	36	Joe Gardiner	Tony Kart	10	9:11.077	53.324	47.657	5	46.114
5	37	Steve Montgomery	Kosmic Mercury R	10	9:20.794	55.241	46.003	6	45.315
6	19	Adam McGivern (N)	Tony Kart	9	9:12.813	55.931	45.435	4	41.372

 Margin of Victory
 Avg. Speed
 Best Lap Tm
 Best Speed
 Best Lap by

 13.461
 47.844
 51.509
 49.336
 46 - Bobby-Joe McFall

Results provisional until the conclusion of judicial and technical matters

Orbits

Chief Timekeeper: D.Bradfield

Clerk of the Course:

www.mylaps.com



Junior Max

Kirkistown Short Circuit Kart 0.706 miles

Heat 2 (R6)

Race (8:00 and 0 Laps) started at 12:13:52

Lap		Diff	Time of Dan
	Lap Tm	υш	Time of Day
) Bobb	/-Joe McFall	. 5 000	40.44.50.400
2	56.608 53.664	+5.099 +2.155	12:14:52.138 12:15:45.802
3	52.844	+1.335	12:16:38.646
4	52.772	+1.263	12:17:31.418
5	52.218	+0.709	12:18:23.636
6	51.938	+0.429	12:19:15.574
7	52.301	+0.792	12:20:07.875
8	51.900	+0.391	12:20:59.775
9	51.885	+0.376	12:21:51.660
10	51.509		12:22:43.169
(72) Gavin	Dewart		
1	56.787	+3.600	12:14:52.483
2	53.856	+0.669	12:15:46.339
3	53.187		12:16:39.526
4	53.667	+0.480	12:17:33.193
5	53.425	+0.238	12:18:26.618
6	53.719	+0.532	12:19:20.337
7	53.971	+0.784	12:20:14.308
8	53.711	+0.524	12:21:08.019
9 10	54.725 53.886	+1.538	12:22:02.744
10	53.886	+0.699	12:22:56.630
(14) Carter		13 250	19-14-59 044
1 2	56.947 54.692	+3.258 +1.003	12:14:52.944 12:15:47.636
3	53.689	1.003	12:16:41.325
4	54.297	+0.608	12:17:35.622
5	54.135	+0.446	12:18:29.757
6	54.863	+1.174	12:19:24.620
7	54.206	+0.517	12:20:18.826
8	54.328	+0.639	12:21:13.154
9	54.225	+0.536	12:22:07.379
10	55.575	+1.886	12:23:02.954
10	33.373	11.000	12.23.02.934
(36) Joe G	59.558	+6.234	12:14:55.447
2	53.667	+0.343	12:15:49.114
3	54.320	+0.996	12:16:43.434
4	53.638	+0.314	12:17:37.072
5	53.324		12:18:30.396
6	54.518	+1.194	12:19:24.914
7	54.249	+0.925	12:20:19.163
8	54.080	+0.756	12:21:13.243
9	54.321	+0.997	12:22:07.564
10	55.526	+2.202	12:23:03.090
(37) Steve	Montgomery 56.289	+1.048	12:14:51.850
2	56.276	+1.046	12:15:48.126
3	55.271	+0.030	12:16:43.397
4	55.660	+0.030	12:17:39.057
5	55.774	+0.533	12:18:34.831
6	55.241	3.000	12:19:30.072
7	55.513	+0.272	12:20:25.585
8	55.935	+0.694	12:21:21.520
9	55.348	+0.107	12:22:16.868
10	55.939	+0.698	12:23:12.807
(10) Adam	McGivern (N)		
1	1:28.041	+32.110	12:15:24.144
2	56.709	+0.778	12:16:20.853
3	56.528	+0.597	12:17:17.381
4	55.931		12:18:13.312
5	56.401	+0.470	12:19:09.713
6	56.015	+0.084	12:20:05.728
0	58.253	+2.322	12:21:03.981
7			
	1:00.416	+4.485	12:22:04.397

Results provisional until the conclusion of judicial and technical matters

Orbits

Chief Timekeeper: D.Bradfield

Live timing available at timing.rhwright.co.uk

Clerk of the Course:

www.mylaps.com

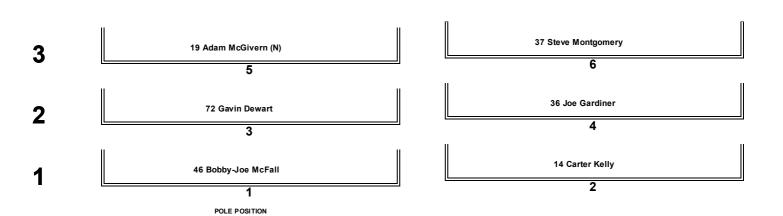
Printed: 23/07/2022 18:59:44



Junior Max Kirkistown Short Circuit Kart 0.706 miles

Pre-Final (R11) 23/07/2022 13:12

Race (9:00 and 1 Laps) started at 14:02:39



Results provisional until the conclusion of judicial and technical matters

Orbits

Chief Timekeeper: D.Bradfield

Clerk of the Course:

www.mylaps.com

Printed: 23/07/2022 19:06:15



Sorted on Laps

Junior Max Kirkistown Short Circuit Kart 0.706 miles

Pre-Final (R11) 23/07/2022 13:12

Race (9:00 and 1 Laps) started at 14:02:39

Pos	No.	Name	Make	Laps	Total Tm	Best Tm	Best Speed	In Lap	Avg. Speed
1	46	Bobby-Joe McFall	Tony Kart	11	10:30.988	56.031	45.354	7	44.301
2	36	Joe Gardiner	Tony Kart	11	10:38.583	56.733	44.793	7	43.774
3	72	Gavin Dewart	Tony Kart 401 OTK	11	10:41.917	56.780	44.756	11	43.547
4	14	Carter Kelly	Redspeed Rx	11	10:54.655	58.032	43.790	11	42.700
5	37	Steve Montgomery	Kosmic Mercury R	11	11:03.598	58.213	43.654	8	42.124
6	19	Adam McGivern (N)	Tony Kart	11	11:05.473	58.942	43.114	8	42.006

 Margin of Victory
 Avg. Speed
 Best Lap Tm
 Best Speed
 Best Lap by

 7.595
 44.301
 56.031
 45.354
 46 - Bobby-Joe McFall

Results provisional until the conclusion of judicial and technical matters

Orbits

Chief Timekeeper: D.Bradfield

Clerk of the Course:

www.mylaps.com



Junior Max Kirkistown Short Circuit Kart 0.706 miles

Pre-Final (R11)

(36) Joe Gardine

10

11

10

11

10 11

11

(37) Steve Montgomery

(14) Carter Kelly

(72) Gavin Dewart

1:01.245

1:00.048

57.200

56.810

56.733

56.778

56.804

58.060

57.756

57.992

57.247

57.859

58.724

57.709

57.497

56.780

1:00.195

1:00.823

59.610

59.362

58.252

58.849

58.312

59.589

58.629

58.032

:01.946

59.601

59.945

59.590

58.213

59.231

1:02.446

1:01.833

1:00.061

1:00.121

59 945

1:00.141

1:05.364

23/07/2022 13:12

Lap

Lap Tm

Diff

Time of Day

Race (9:00 and 1 Laps) started at 14:02:39

+4.512

+3.315

+2.783

+0.467

+0.077

+0.805

+0.045

+0.024

+0.071

+2.114

+1.280

+0.976

+1.212

+0.467

+1.079

+1.944

+0.929

+0.717

+2.163

+1.578

+2.791

+1.330

+0.220

+0.817

+0.280

+1.557

+0.597

+1.388

+1.732

+1.928

+1.377

+7.151

+0.850

+0.727

+0.559

+1.018

+3.504

+2.891

+1.003

+1.119

+0.657

+1.179

14:03:43.222

14:04:43.270

14:05:42.786

14:06:39.986

14:07:36.796 14:08:34.334

14:09:31.067

14:10:27.845 14:11:24.578

14:12:21.335

14:13:18.139

14:03:42.955

14:04:41.849

14:05:39.909

14:06:37.665

14:07:35.657

14:08:32.904

14:09:30.763

14:10:29.487

14:11:27.196

14:12:24.693

14:13:21.473

14:03:42.558

14:04:42.753

14:05:42.363

14:06:43.186

14:07:42.548

14:08:40.800

14:09:39.649

14:10:37.961

14:11:37.550

14:12:36.179

14:13:34.211

14:03:44.294

14:04:43.895

14:05:43.840

14:06:43.981

14:07:43.571

14:08:48.935

14:09:47.998

14:10:46.211

14:11:45.151

14:12:43.923

14:13:43.154

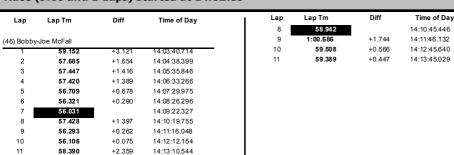
14:03:44.893

14:04:46.726 14:05:46.778

14:06:46.723

14:07:46.784

14:09:46.504



Results provisional until the conclusion of judicial and technical matters

Orbits

Chief Timekeeper: D.Bradfield

Licensed to: R.H.Wright Timing

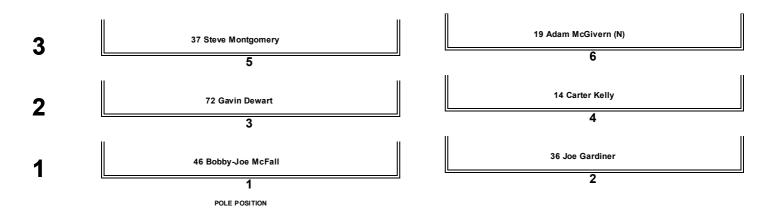
Printed: 23/07/2022 18:59:54



Junior Max Kirkistown Short Circuit Kart 0.706 miles

Final (R16) 23/07/2022 14:15

Race (10:20 and 1 Laps) started at 15:14:26



Results provisional until the conclusion of judicial and technical matters

Orbits

Chief Timekeeper: D.Bradfield

Clerk of the Course:

www.mylaps.com

Live timing available at timing.rhwright.co.uk



Junior Max

Final (R16)

NI Karting Championship

Sorted on Laps

23/07/2022 14:15

Race (10:20 and 1 Laps) started at 15:12:54

5									
Best 9	Spee	ed	In L	ар.	A	lvg.	Spe	ed	
	46.1	72		11			40.	981	
	46.2	26		10			40.	967	

Pos	No.	Name	Make	Laps	Total Tm	Best Tm	Best Speed	In Lap	Avg. Speed
1	46	Bobby-Joe McFall	Tony Kart	11	11:22.104	55.039	46.172	11	40.981
2	36	Joe Gardiner	Tony Kart	11	11:22.347	54.974	46.226	10	40.967
3	72	Gavin Dewart	Tony Kart 401 OTK	11	11:26.641	55.178	46.055	11	40.711
4	14	Carter Kelly	Redspeed Rx	11	11:32.703	55.686	45.635	10	40.354
5	37	Steve Montgomery	Kosmic Mercury R	11	11:48.532	56.889	44.670	7	39.453
6	19	Adam McGivern (N)	Tony Kart	11	11:53.669	56.957	44.617	8	39.169

Kirkistown Short Circuit Kart 0.706 miles

Margin of Victory	Avg. Speed	Best Lap Tm	Best Speed	Best Lap by
0.243	40.981	54.974	46.226	36 - Joe Gardiner

Results provisional until the conclusion of judicial and technical matters

Orbits

Chief Timekeeper: D.Bradfield

Clerk of the Course:

www.mylaps.com



Kirkistown Short Circuit Kart 0.706 miles Junior Max 23/07/2022 14:15 Final (R16) Race (10:20 and 1 Laps) started at 15:14:26

		upo,	started at 15									
ар	Lap Tm	Diff	Time of Day	I	Lap	Lap Tm	Diff	Time of Day	i	Lap	Lap Tm	Diff
D					8 9	56.957 57.466	+0.509	15:23:11.413 15:24:08.879				
Bobby	-Joe McFall 55.184	+0.145	15:16:10.617		10	57.377	+0.420	15:25:06.256				
2	55.527	+0.145	15:16:19.617 15:17:15.144		11	57.366	+0.409	15:26:03.622				
3	55.327	+0.288	15:18:10.471									
4	55.271	+0.232	15:19:05.742									
5	55.087	+0.048	15:20:00.829									
6	55.160	+0.121	15:20:55.989									
7	55.332	+0.293	15:21:51.321									
8	55.300	+0.261	15:22:46.621									
9	55.273	+0.234	15:23:41.894									
10	55.124	+0.085	15:24:37.018									
11	55.039		15:25:32.057									
3) Joe G		10.202	45.46.20.022									
1	55.277	+0.303	15:16:20.033									
2	55.499	+0.525	15:17:15.532									
3	55.128	+0.154	15:18:10.660									
4	55.401	+0.427	15:19:06.061									
5	55.358	+0.384	15:20:01.419									
6	55.176	+0.202	15:20:56.595									
7	55.350 55.310	+0.376	15:21:51.945	I					I			
8	55.219	+0.245	15:22:47.164	I					I			
9	55.142	+0.168	15:23:42.306	I					I			
10 11	54.974 55.020	+0.046	15:24:37.280 15:25:32.300									
11	33.020	+0.046	10.20.32.300									
) Gavin	Dewart											
1	56.044	+0.866	15:16:21.360									
2	55.717	+0.539	15:17:17.077									
3	55.628	+0.450	15:18:12.705									
4	55.463	+0.285	15:19:08.168									
5	55.440	+0.262	15:20:03.608									
6	56.011	+0.833	15:20:59.619									
7	55.478	+0.300	15:21:55.097									
8	55.535	+0.357	15:22:50.632									
9	55.489	+0.311	15:23:46.121									
10	55.295	+0.117	15:24:41.416									
11	55.178		15:25:36.594									
14) Carter	Kally											
1	56.543	+0.857	15:16:22.950									
2	56.301	+0.615	15:17:19.251									
3	56.071	+0.385	15:18:15.322									
4	56.158	+0.472	15:19:11.480									
5	56.045	+0.359	15:20:07.525									
6	55.767	+0.081	15:21:03.292						I			
7	56.047	+0.361	15:21:59.339	l					I			
8	56.075	+0.389	15:22:55.414									
9	55.765	+0.079	15:23:51.179									
10	55.686		15:24:46.865									
11	55.791	+0.105	15:25:42.656									
) Steve	Montgomery 57.727	+0 838	15:16:25.451									
2		+0.838		I					I			
3	57.251 57.717	+0.362	15:17:22.702	I					I			
4		+0.828	15:18:20.419	I					I			
5	57.287 57.161	+0.398 +0.272	15:19:17.706 15:20:14.867	I					I			
6	57.434	+0.272	15:20:14.667	I					I			
7	56.889	10.040		I					I			
		TU 0 43	15:22:09.190	I					I			
8	57.732 57.279	+0.843	15:23:06.922 15:24:04.201	I					I			
10	57.279 57.383	+0.390 +0.494	15:24:04.201	I					I			
11	57.383 56.901	+0.494	15:25:01.584									
	00.001	. 0.012	10.20.00.400									
	McGivern (N)											
19) Adam	FO 000	+1.426	15:16:27.161									
1	58.383		15:17:25.252	I								
1	58.091	+1.134										
1 2 3	58.091 57.756	+0.799	15:18:23.008									
1 2 3 4	58.091 57.756 58.015	+0.799 +1.058	15:18:23.008 15:19:21.023									
1 2 3 4 5	58.091 57.756 58.015 58.030	+0.799 +1.058 +1.073	15:18:23.008 15:19:21.023 15:20:19.053									
1 2 3 4	58.091 57.756 58.015	+0.799 +1.058	15:18:23.008 15:19:21.023									

Results provisional until the conclusion of judicial and technical matters

Orbits

Chief Timekeeper: D.Bradfield

Live timing available at timing.rhwright.co.uk

Clerk of the Course:

www.mylaps.com

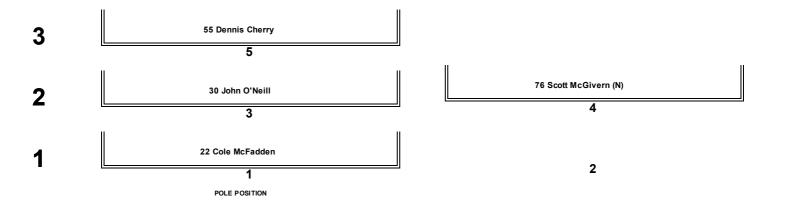
Printed: 23/07/2022 19:00:04



Mini Max Kirkistown Short Circuit Kart 0.706 miles

Heat 1 (R3) 23/07/2022 11:10

Race (9:30 and 2 Laps) started at 11:30:06



Results provisional until the conclusion of judicial and technical matters

Orbits

Chief Timekeeper: D.Bradfield

Clerk of the Course:

www.mylaps.com

Live timing available at timing.rhwright.co.uk



Mini Max

Sorted on Laps

Heat 1 (R3) 23/07/2022 11:10

Race (9:30 and 2 Laps) started at 11:30:06

Pos	No.	Name	Make	Laps	Total Tm	Best Tm	Best Speed	In Lap	Avg. Speed
1	22	Cole McFadden	Kosmic	11	11:30.552	59.341	42.824	9	40.480
2	55	Dennis Cherry	Tony Kart Rotax	11	11:35.837	59.862	42.452	8	40.173
3	30	John O'Neill	Tony Kart	11	11:50.337	1:00.522	41.989	5	39.353
Not classified									
DNF	76	Scott McGivern (N)	Tony Kart	8	8:41.246	1:00.501	42.003	5	39.003

Margin of Victory	Avg. Speed	Best Lap Tm	Best Speed	Best Lap by	
5 285	40 480	59 341	42 824	22 - Cole McFadden	

Results provisional until the conclusion of judicial and technical matters

Orbits

Chief Timekeeper: D.Bradfield

Printed: 23/07/2022 11:42:16

Clerk of the Course:

www.mylaps.com



Mini Max Kirkistown Short Circuit Kart 0.706 miles Heat 1 (R3) Race (9:30 and 2 Laps) started at 11:30:06

1:29.467 +29.605 11:31:37.860 1:02.326 +2.464 11:32-40.186 1:00.498 +0.636 11:33.40.684 1:00.217 +0.355 11:34:40.901 1:00.290 +0.428 11:35-41.191 1:00.081 +0.219 11:36-41.272 59.930 +0.068 11:37-41.202 59.362 11:38-41.064 59.874 +0.012 11:39-40.938 1:00.285 +0.423 11:41:42.211 Neill 1:19.188 +18.666 11:31:38.029 1:02.392 +1.870 11:32-40.421 1:01.021 +0.499 11:33-41.442 1:01.021 +0.499 11:33-41.442 1:00.983 +0.461 11:36-44.988 1:01.379 +0.857 11:36-44.988 1:01.379 +0.857 11:38-47.327 1:02.365 +1.843 11:39-49.692 1:02.365 +2.131 11:40-52.345 1:04.366 +3.844 11:41:56.711	Race	(9:30 and 1	2 Laps) s	started at 11
1:29.326 +29.85	Lap	Lap Tm	Diff	Time of Day
1:29.326 +29.985	22) Cole N	AcFadden		
1:00.00 +0.659 11:33:38.523 59.994 +0.650 11:34:38.517 1:00.096 +0.755 11:35:38.613 59.454 +0.113 11:36:38.067 59.628 +0.287 11:37:37.695 59.341 +0.100 11:38:37.136 59.341 +0.00 11:38:37.136 59.341 +0.00 11:38:37.136 59.341 +1:00.303 +0.962 11:40:36.780 11:00.146 +0.805 11:41:36.926 Cherry 1:29.467 +29.605 11:31:37.860 1:00.326 +2.464 11:32:40.186 1:00.498 +0.636 11:33:40.684 1:00.290 +0.428 11:35:41.191 1:00.290 +0.428 11:35:41.191 1:00.081 +0.219 11:36:41.272 59.392 11:38:41.064 59.874 +0.012 11:39:40.938 1:00.988 +1.126 11:40:41.926 1:00.285 +0.423 11:41:42.211 Neill 1:19.188 +18.666 11:33:40.829 1:02.392 +1.870 11:32:40.421 1:01.021 +0.499 11:33:41.422 1:02.041 +1.519 11:34:43.438 1:00.522 11:38:41.065 1:00.980 +0.438 11:38:47.327 1:00.960 +0.438 11:38:47.327 1:00.960 +0.438 11:38:47.327 1:02.365 +1.843 11:39:49.692 1:02.653 +2.131 11:39:49.692 1:02.653 +2.131 11:39:49.692 1:02.654 +2.153 11:39:49.692 1:00.366 +3.844 11:41:56.711 SGivern (N) 1:10.501 1:00.501 11:35:43.598 1:01.00.901 +0.799 11:34:43.097 1:00.5001 11:36:44.719 1:01.100.901 +0.709 11:34:43.097 1:00.5001 11:36:44.719 1:01.100.900 +0.709 11:34:43.097 1:00.5001 11:36:44.719 1:01.100.900 +0.700 11:37:45.928	1		+29.985	11:31:37.638
1:00.096	2			
1:00.96	3 4			
\$59.454 +0.113	5			
\$59.828	6			
59.341 +0.100 11:38:37.136 59:341 1:00.303 +0.962 11:40:36:780 1:00.146 +0.805 11:41:36:926 Cherry 1:29.467 +29:605 11:31:37.860 1:00.248 +0.636 11:33:40.884 1:00.247 +0.355 11:34:40.901 1:00.290 +0.428 11:35:41.191 1:00.081 +0.219 11:36:41.272 59.930 +0.068 11:37:41.202 59.832 11:38:41.064 59.874 +0.012 11:39:40.938 1:00.285 +0.423 11:41:42.211 Neill 1:19.188 +18.666 11:31:38.029 1:00.285 +0.423 11:34:43.83 1:00.522 11:36:44.88 1:00.392 +1.519 11:34:43.483 1:00.592 11:35:44.005 1:00.983 +0.461 11:36:44.988 1:01.379 +0.857 11:37:46.367 1:00.983 +0.438 11:38:47.327 1:02.365 +1.843 11:38:47.327 1:02.365 +1.843 11:38:47.327 1:02.365 +1.843 11:31:38.209 1:02.663 +2.131 11:40:52.345 1:04.366 +3.844 11:41:56.711 German Service (Service (Servic	7			
1:00.303	8			
1:00.146 +0.805 11:41:36.926 Cherry 1:29.467 +29.605 11:31:37.860 1:02.326 +2.464 11:3240.186 1:00.498 +0.636 11:3340.684 1:00.217 +0.355 11:3440.901 1:00.290 +0.428 11:3541.191 1:00.081 +0.219 11:3641.272 59.930 +0.068 11:3741.202 59.362 11:3841.064 59.874 +0.012 11:3940.938 1:00.988 +1.126 11:4041.926 1:00.285 +0.423 11:41:42.211 Neill 1:19.188 +18.666 11:31:38.029 1:02.392 +1.870 11:3240.421 1:01.021 +0.499 11:3341.442 1:02.041 +1.519 11:3443.483 1:00.522 11:3544.005 1:00.983 +0.461 11:3644.988 1:01.933 +0.461 11:3644.988 1:01.933 +0.461 11:3644.988 1:01.935 +0.857 11:3746.367 1:00.960 +0.438 11:3847.327 1:02.365 +1.843 11:3949.9692 1:02.653 +2.131 11:40.52.345 1:04.366 +3.844 11:41.56.711 Givern (N) 1:18.639 +18.138 11:3138.260 1:02.654 +2.153 11:3240.914 1:00.883 +0.382 11:33443.097 1:01.300 +0.799 11:3643.097 1:00.501 11:3644.719 1:01.209 +0.708 11:3745.928	9			
1:29.467 +29.605 11:31:37.860 1:02.326 +2.464 11:32:40.186 1:00.488 +0.636 11:33:40.684 1:00.290 +0.428 11:35:41.191 1:00.290 +0.428 11:36:41.272 59.362 11:38:41.064 59.362 11:38:41.064 59.362 11:38:41.064 59.363 +0.012 11:39:40.938 1:00.988 +1.126 11:40:41.926 1:00.285 +0.423 11:34:42.211 Neill 1:19.188 +18.666 11:31:38.029 1:02.392 +1.870 11:32:40.421 1:01.021 +0.499 11:33:41.442 1:02.041 +1.519 11:34:43.433 1:00.522 11:36:44.988 1:02.083 +0.461 11:36:44.988 1:03.983 +0.461 11:36:44.988 1:04.366 +3.844 11:41:56.711 Givern (N) 1:18.639 +18.138 11:31:38.260 1:02.664 +2.153 11:32:40.914 1:00.385 +0.382 11:33:41.797 1:01.300 +0.799 11:34:43.097 1:00.5051 11:34:43.997 1:01.300 +0.799 11:34:43.097 1:05.501 11:01.201 +0.820 11:36:44.998	10			
1:29.467 +29.605 11:31:37.860 1:02.326 +2.464 11:3240.186 1:00.498 +0.636 11:3340.684 1:00.217 +0.355 11:3440.901 1:00.020 +0.428 11:3541.191 1:00.081 +0.219 11:3641.272 59.930 +0.68 11:3741.202 59.962 11:3841.064 59.874 +0.012 11:3940.938 1:00.988 +1.126 11:4041.926 1:00.285 +0.423 11:41:42.211 Neill 1:19.188 +18.666 11:31:38.029 1:02.392 +1.870 11:3240.421 1:01.021 +0.499 11:3341.442 1:02.041 +1.519 11:3443.483 1100.5522 11:3044.988 1:01.379 +0.857 11:3746.367 1:00.980 +0.483 11:3949.692 1:02.365 +1.843 11:3949.692 1:02.365 +2.131 11:4052.345 1:04.366 +3.844 11:4156.711 Givern (N) 1:18.539 +18.138 11:3138.280 1:00.6501 +0.620 11:3644.719 1:00.883 +0.382 11:3341.797 1:01.300 +0.799 11:3443.097 1:00.501 11:3644.719 1:01.209 +0.708 11:3745.928	11	1:00.146	+0.805	11:41:36.926
1:02.328 +2.464 11:3240.186 1:00.498 +0.636 11:3340.684 1:00.290 +0.428 11:3541.191 1:00.081 +0.219 11:3641.272 59.303 +0.088 11:3741.202 59.362 11:3841.064 59.974 +0.012 11:3940.938 1:00.285 +0.423 11:41:42.211 Neill 1:19.188 +18.666 11:31:38.029 1:02.392 +1.870 11:3240.421 1:01.021 +0.499 11:3341.442 1:02.041 +1.519 11:3443.483 1:00.522 11:3544.005 1:00.983 +0.461 11:3644.988 1:00.393 +0.461 11:3644.988 1:00.395 +0.483 11:3847.327 1:00.396 +0.438 11:3847.327 1:02.365 +1.843 11:3949.692 1:02.365 +2.131 11:4052.345 1:04.366 +3.844 11:41:56.711	(55) Denni:	s Cherry		
1:00.498	1			
1:00.217	2			
1:00.290	3 4			
1:00.081	5			
59.930	6			
11:38:41.064 59:874 +0.012 11:39:40.938 11:00.988 +1.126 11:40:41.926 11:00.285 +0.423 11:41:42.211 Neill 1:19:188 +18:666 11:31:38:029 11:02.392 +1.870 11:32:40.421 1:01.021 +0.499 11:33:41.442 1:02.041 +1.519 11:34:43.483 1:00.522 11:35:44.005 11:00.983 +0.461 11:36:44.988 1:01.379 +0.857 11:37:46.367 1:02.365 +1.843 11:39:49.692	7			
1:00.988	8	59.862	1	11:38:41.064
1:00.285 +0.423 11:41:42.211 Neill 1:19.188 +18.666 11:31:38.029 1:02.392 +1.870 11:32:40.421 1:01.021 +0.499 11:33:41.442 1:02.041 +1.519 11:34:43.483 1:00.522 11:35:44.005 1:00.983 +0.461 11:36:44.988 1:01.379 +0.857 11:37:46.367 1:00.960 +0.438 11:38:47.327 1:02.365 +1.843 11:39:49.692 1:02.653 +2.131 11:40:52.345 1:04.366 +3.844 11:41:56.711 Givern (N) 1:18.639 +18.138 11:31:38.260 1:02.654 +2.153 11:32:40.914 1:00.883 +0.382 11:33:41.797 1:01.300 +0.799 11:34:43.097 1:00.501 11:36:44.719 1:01.209 +0.708 11:36:44.719 1:01.209 +0.708 11:36:44.719	9	59.874		11:39:40.938
Neill 1.19.188 +18.666 11:31:38.029 1:02.392 +1.870 11:32:40.421 1:01.021 +0.499 11:33:41.442 1:02.041 +1.519 11:36:44.983 1:00.522 11:36:44.988 1:01.379 +0.857 11:37:46.367 1:02.365 +1.843 11:39:49.692 1:02.365 +1.843 11:39:49.692 1:02.653 +2.131 11:40:52.345 1:04.366 +3.844 11:41:56.711 Givern (N) 1:18.639 +18.138 11:31:38.260 1:02.654 +2.153 11:32:40.914 1:03.883 +0.382 11:33:41.797 1:01.300 +0.799 11:34:43.097 1:00.501 11:36:44.719 1:01.121 +0.620 11:36:44.719 1:01.209 +0.708 11:37:45.928	10			
1:19.188	11	1:00.285	+0.423	11:41:42.211
1:02.392 +1.870 11:32:40.421 1:01.021 +0.499 11:33:41.442 1:02.041 +1.519 11:35:44.005 1:00.983 +0.461 11:36:44.988 1:01.379 +0.857 11:37:46.367 1:00.960 +0.438 11:38:47.327 1:02.365 +1.843 11:39:49.692 1:02.365 +2.131 11:40:52.345 1:04.366 +3.844 11:41:56.711 :Givern (N) 1:18.639 +18.138 11:33:82:60 1:02.654 +2.153 11:32:40.914 1:00.883 +0.382 11:33:41.797 1:01.300 +0.799 11:36:44.719 1:01.209 +0.708 11:36:44.719 1:01.209 +0.708 11:36:44.719	(30) John (
1:01.021	1			
1:02.041 +1.519 11:34:43.483 11:00.522 1:00.983 +0.461 11:36:44.988 1:01.379 +0.857 11:37:46.367 1:00.960 +0.438 11:38:47.327 1:02.365 +1.843 11:39:49.692 1:02.653 +2.131 11:40:52.345 1:04.366 +3.844 11:41:56.711 Givern (N) 1:18.639 +18.138 11:31:38.260 1:02.654 +2.153 11:32:40.914 1:00.883 +0.382 11:33:41.797 1:01.300 +0.799 11:36:44.719 1:01.209 +0.708 11:36:44.719 1:01.209 +0.708 11:37:45.928	2			
1:00.522 11:35:44.005 1:00.983 +0.461 11:36:44.988 11:01.379 +0.857 11:38:47.327 1:02.365 +1.843 11:39:49.692 1:02.653 +2.131 11:40:52.345 1:04.366 +3.844 11:41:56.711 SGivern (N) 1:18.639 +18.138 11:31:38.260 1:02.654 +2.153 11:32:40.914 1:00.883 +0.382 11:33:41.797 1:01.300 +0.799 11:36:43.598 1:01.121 +0.620 11:36:44.719 1:01.209 +0.708 11:36:44.719 1:01.209 +0.708 11:37:45.928	3			
1:00.983	4 5		+1.519	
1:01.379	6		+0.461	
1:00.960	7			
1:02.365 +1.843 11:39:49.692 1:02.653 +2.131 11:40:52.345 1:04.366 +3.844 11:41:56.711 ::Givern (N) 1:18.639 +18.138 11:31:38.260 1:02.654 +2.153 11:32:40.914 1:00.883 +0.382 11:33:41.797 1:01.300 +0.799 11:34:43.097 1:01.121 +0.620 11:36:44.719 1:01.121 +0.620 11:36:44.719 1:01.209 +0.708 11:37:45.928	8			
1:02.653	9			
1:04.366 +3.844 11:41:56.711 Givern (N) 1:18.639 +18.138 11:31:38.260 1:02.654 +2.153 11:32:40.914 1:00.883 +0.382 11:33:41.797 1:01.300 +0.799 11:34:43.097 1:00.501 11:36:44.719 1:01.209 +0.708 11:37:45.928	10			
1:18.639 +18.138 11:31:38.260 1:02.654 +2.163 11:32:40.914 1:00.883 +0.382 11:33:41.797 1:01.300 +0.799 11:34:43.097 1:00.501 11:35:43.598 1:01.121 +0.620 11:36:44.719 1:01.209 +0.708 11:37:45.928	11	1:04.366	+3.844	11:41:56.711
1:18.639 +18.138 11:31:38.260 1:02.654 +2.163 11:32:40.914 1:00.883 +0.382 11:33:41.797 1:01.300 +0.799 11:34:43.097 1:00.501 11:35:43.598 1:01.121 +0.620 11:36:44.719 1:01.209 +0.708 11:37:45.928	(76) Scott N	McGivern (N)		
1:00.883 +0.382 11:33:41.797 1:01.300 +0.799 11:34:43.097 1:00.501 11:35:43.598 1:01.121 +0.620 11:36:44.719 1:01.209 +0.708 11:37:45.928	1		+18.138	11:31:38.260
1:01.300 +0.799 11:34:43.097 1:00.501 11:35:43.598 1:01.121 +0.620 11:36:44.719 1:01.209 +0.708 11:37:45.928	2			
1:00.501 11:35:43.598 1:01.121 +0.620 11:36:44.719 1:01.209 +0.708 11:37:45.928	3			
1:01.121 +0.620 11:36:44.719 1:01.209 +0.708 11:37:45.928	4		+0.799	
1:01.209 +0.708 11:37:45.928	5		.0.620	
	6 7			
	8			
	· ·	1.01.032	11.191	11.30.47.020

Results provisional until the conclusion of judicial and technical matters

Orbits

Chief Timekeeper: D.Bradfield

Clerk of the Course:

www.mylaps.com

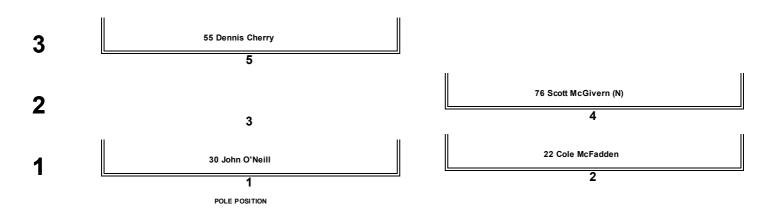
Live timing available at timing.rhwright.co.uk
Printed: 23/07/2022 19:00:15



Mini Max Kirkistown Short Circuit Kart 0.706 miles

Heat 2 (R8) 23/07/2022 12:05

Race (8:00 and 1 Laps) started at 12:38:13



Results provisional until the conclusion of judicial and technical matters

Orbits

Chief Timekeeper: D.Bradfield

Clerk of the Course:

www.mylaps.com

Live timing available at timing.rhwright.co.uk



Mini Max

Sorted on Laps

Kirkistown Short Circuit Kart 0.706 miles

Heat 2 (R8) 23/07/2022 12:05

Race (8:00 and 1 Laps) started at 12:38:13

Pos	No.	Name	Make	Laps	Total Tm	Best Tm	Best Speed	In Lap	Avg. Speed
1	30	John O'Neill	Tony Kart	10	9:35.823	56.809	44.733	2	44.132
2	22	Cole McFadden	Kosmic	10	9:36.421	56.664	44.848	3	44.087
3	55	Dennis Cherry	Tony Kart Rotax	10	9:45.520	57.967	43.839	5	43.401
4	76	Scott McGivern (N)	Tony Kart	10	9:52.180	58.145	43.705	2	42.913

 Margin of Victory
 Avg. Speed
 Best Lap Tm
 Best Speed
 Best Lap by

 0.598
 44.132
 56.664
 44.848
 22 - Cole McFadden

Results provisional until the conclusion of judicial and technical matters

Orbits

Chief Timekeeper: D.Bradfield

Clerk of the Course:

www.mylaps.com



Mini Max Kirkistown Short Circuit Kart 0.706 miles Heat 2 (R8) 23/07/2022 12:05 Race (8:00 and 1 Laps) started at 12:38:13 Diff Time of Day Lap Time of Day Lap Lap Tm (30) John O'Neill 56.809 12:40:10.380 +0.192 12:41:07.381 57.001 +0.851 12:42:05.041 57.063 +0.254 12:43:02.104 57.395 +0.586 12:43:59.499 12:44:57.196 57.222 +0.413 12:45:54.418 12:46:51.699 +0.472 57.281 +0.767 12:47:49.275 (22) Cole McFadden 57.113 +0.449 12:40:10.859 56.664 12:41:07.523 +1.077 12:42:05.264 57.111 +0.447 12:43:02.375 57.391 +0.727 12:43:59.766 +0.980 57.457 +0.793 12:45:54.867 57.231 +0.567 12:46:52.098 12:47:49.873 57.775 +1.111 (55) Dennis Cherry 58.093 +0.126 12:40:13.295 58.236 +0.269 12:41:11.531 12:42:09.783 +0.285 12:43:07.750 58.252 +0.285 12:44:06.002 12:45:03.984 +0.015 58.033 +0.066 12:46:02.017 58.615 +0.648 12:47:00.632 12:47:58.972 58.340 +0.373 (76) Scott McGivern (N) 12:39:15.603 12:40:13.748 58.793 +0.648 12:41:12.541 12:42:11.129 58.588 +0.443 58.789 +0.644 12:43:09.918 59.119 +0.974 12:44:09.037 59.150 +1.005 12:45:08.187 59.035 +0.890 12:46:07.222 59.394 +1.249 12:47:06.616 10 +0.871 12:48:05.632 59.016

Results provisional until the conclusion of judicial and technical matters

Orbits

Chief Timekeeper: D.Bradfield

Printed: 23/07/2022 19:00:26

Clerk of the Course:

www.mylaps.com

Live timing available at timing.rhwright.co.uk



Mini Max Kirkistown Short Circuit Kart 0.706 miles

Pre-Final (R13) 23/07/2022 13:36

Race (9:00 and 1 Laps) started at 14:28:52

2 55 Dennis Cherry

3

POLE POSITION

22 Cole McFadden

Results provisional until the conclusion of judicial and technical matters

Orbits

Chief Timekeeper: D.Bradfield

Clerk of the Course:

www.mylaps.com

Live timing available at timing.rhwright.co.uk

Licensed to: R.H.Wright Timing

30 John O'Neill

2



Sorted on Laps

Kirkistown Short Circuit Kart 0.706 miles

Pre-Final (R13)

Mini Max

23/07/2022 13:36

Race (9:00 and 1 Laps) started at 14:28:52

Pos	No.	Name	Make	Laps	Total Tm	Best Tm	Best Speed	In Lap	Avg. Speed
1	22	Cole McFadden	Kosmic	10	10:07.903	1:00.096	42.286	8	41.803
2	76	Scott McGivern (N)	Tony Kart	10	10:28.512	1:01.974	41.005	5	40.433
3	55	Dennis Cherry	Tony Kart Rotax	10	10:29.165	1:01.367	41.411	10	40.391
4	30	John O'Neill	Tony Kart	10	10:53.471	1:02.455	40.689	10	38.888

 Margin of Victory
 Avg. Speed
 Best Lap Tm
 Best Speed
 Best Lap by

 20.609
 41.803
 1:00.096
 42.286
 22 - Cole McFadden

Results provisional until the conclusion of judicial and technical matters

Orbits

Chief Timekeeper: D.Bradfield

Clerk of the Course:

www.mylaps.com

Live timing available at timing.rhwright.co.uk



Mini Max Rirkistown Short Circuit Kart 0.706 miles 23/07/2022 13:36 Race (9:00 and 1 Laps) started at 14:28:52

1:04.544 +2.570	касе	(9:00 and	I Laps) s	started at 14:
1:01.02	Lap	Lap Tm	Diff	Time of Day
1:01.012 +0.916	0) Cala N	A-Faddaa		
1:01.067 +0.971 14:30:56.938 1:00.938 +0.297 14:32:55.255 1:00.393 +0.297 14:32:55.255 1:00.393 +0.297 14:32:55.255 1:00.739 +0.643 14:33:55.9044 1:00.189 +0.093 14:33:55.9743 1:00.560 +0.464 14:36:59.743 1:00.163 +0.067 14:38:00.002 1:00.682 +0.586 14:39:00.684 SGivern (N) 1:04.544 +2.570 14:29:59.943 1:02.730 +0.755 14:31:02.673 1:02.394 +0.972 14:33:00.064 1:02.345 +0.972 14:33:00.064 1:02.345 +0.972 14:33:00.064 1:02.345 +0.972 14:33:00.064 1:02.303 +0.155 14:31:02.673 1:02.020 +0.228 14:36:14.319 1:02.020 +0.128 14:36:14.371 1:02.202 +0.228 14:36:14.371 1:02.203 +0.329 14:36:14.371 1:02.216 +0.581 14:37:16.874 1:02.204 +0.329 14:36:14.371 1:02.216 +0.843 14:39:21.293 Cherry Cherry 1:05.010 +3.643 14:39:30.606 1:02.213 +0.846 14:34:10.790 1:02.545 +1.178 14:31:03.640 1:02.2213 +0.846 14:38:12.970 1:02.180 +0.843 14:38:12.970 1:02.180 +0.843 14:38:12.970 1:03.373 +1.765 14:38:2.53.36 1:03.333 +0.878 14:32.2003 1:03.333 +0.878 14:32.2003 1:03.333 +0.878 14:32.2003 1:03.333 +0.878 14:32.2003 1:03.333 +0.878 14:33.2.8964 1:03.720 +1.265 14:34:32.8964 1:02.882 +0.427 14:36:38.435 1:02.882 +0.427 14:36:38.435 1:02.2882 +0.427 14:36:38.4379 1:02.686 +0.111 14:38:43.797	1		+0.916	14:29:55.871
1:00.924 + 0.828	2			
1:00.333	3			
1:00.739 + 0.643	4			
1:00.189	5			
1:00.560 +0.464 14:35:59743 1:00.062 +0.067 14:39:00.002 1:00.682 +0.586 14:39:00.002 1:00.682 +0.586 14:39:00.884 ##################################	6			
1:00.98	7			
1:00.682 +0.586 14:39:00.684 2:Givern (N) 1:02.730 +0.756 14:31:02.673 1:02.435 +0.461 14:32:05:108 1:02.934 +0.972 14:33:08.054 1:02.939 +0.115 14:35:12.117 1:02.202 +0.228 14:36:14.319 1:02.555 +0.581 14:37:16.874 1:02.303 +0.329 14:38:19.177 1:02.116 +0.142 14:39:21.293 Cherry 1:02.555 +1.173 14:30:01.095 1:02.555 +0.581 14:37:16.874 1:02.210 +0.843 14:39:21.293 Cherry 1:02.116 +0.142 14:39:21.293 Cherry 1:02.513 +1.146 14:31:03.640 1:02.210 +0.843 14:35:12.297 1:02.213 +0.846 14:34:10.790 1:02.180 +0.813 14:35:12.2970 1:01.09.69 +0.602 14:36:14.399 1:02.513 +1.146 14:37:17.452 1:03.127 +1.760 14:38:20.579 11:01.367 14:39:21.946 Neill 1:19.590 +1.7.135 14:30:14.521 1:03.628 +1.173 14:30:26.84 1:03.628 +0.414 14:36:35.553 1:03.628 +0.417 14:36:35.553 1:02.882 +0.427 14:36:35.553 1:02.882 +0.427 14:36:35.553 1:02.882 +0.427 14:36:35.553 1:02.882 +0.427 14:36:35.553 1:02.882 +0.427 14:36:35.553 1:02.882 +0.427 14:36:35.553 1:02.882 +0.427 14:36:38.43.97	8			
1:00.682 +0.586 14:39:00.684 EGivern (N) 1:04.544 +2.570 14:29:59943 1:02.730 +0.766 14:31:02.673 1:02.435 +0.461 14:32:05:108 1:02.946 +0.972 14:33:00.054 1:02.989 +0.115 14:35:12.117 1:02.020 +0.228 14:36:14.379 1:02.503 +0.329 14:38:19.177 1:02.116 +0.142 14:39:21.293 Cherry Cherry 1:05.010 +3.643 14:30:01.095 1:02.545 +1.178 14:31:03.640 1:02.240 +0.843 14:32:05.850 1:02.727 +1.360 14:33:12.970 1:02.13 +0.846 14:34:10.790 1:02.13 +0.846 14:34:10.790 1:02.160 +0.813 14:35:12.970 1:02.190 +0.602 14:36:14.939 1:02.513 +1.146 14:37:17.452 1:03.127 +1.760 14:38:20.579 1:03.127 +1.760 14:38:20.579 1:03.628 +1.173 14:33:28.964 1:03.628 +1.173 14:33:28.964 1:03.628 +0.441 14:36:35.553 1:03.628 +0.447 14:36:35.553 1:02.882 +0.447 14:36:35.553 1:02.796 +0.341 14:37:47.421 1:02.796 +0.341 14:37:47.4231 1:02.796 +0.341 14:37:47.4231 1:02.796 +0.341 14:37:47.4231 1:02.566 +0.111 14:38:34.3797	9		+0.067	14:38:00.002
1:02.544 + 2570	10			
1:02.544 + 2570	(76) Scott N	McGivern (N)		
1:02.435 +0.461 14:32:05.108 1:02.946 +0.972 14:33:08.054 1:02.989 +0.115 14:35:12.117 1:02.202 +0.228 14:36:14.319 1:02.303 +0.329 14:38:19.177 1:02.116 +0.142 14:39:21.293 Cherry 1:02.545 +1.178 14:30:01.095 1:02.545 +1.178 14:30:03.640 1:02.210 +0.843 14:32:05.850 1:02.727 +1.360 14:33:08.577 1:02.180 +0.813 14:35:12.970 1:02.180 +0.813 14:35:12.970 1:02.180 +0.813 14:35:12.970 1:02.1999 +0.602 14:36:14.939 1:02.545 +1.760 14:38:20.579 1:03.127 +1.760 14:38:20.579 1:03.333 +0.878 14:32:25.336 1:03.333 +0.878 14:32:25.336 1:03.333 +0.878 14:32:25.336 1:03.333 +0.878 14:33:28.964 1:02.869 +0.414 14:34:35.8553 1:02.882 +0.427 14:36:38.4355 1:02.882 +0.427 14:36:38.4355 1:02.586 +0.111 14:38:43.787	1		+2.570	14:29:59.943
1:02.946 +0.972	2	1:02.730	+0.756	14:31:02.673
1:01.974 11:02.089 10:02.089 10:02.089 10:02.202 10:02.303 10:03.030 10:03.030 10:02.116 10:04.115 11:02.116 10:04.0303 10:02.040 11:02.116 10:04.040 11:02.116 10:04.040 11:02.	3	1:02.435	+0.461	14:32:05.108
1:02.089	4	1:02.946	+0.972	14:33:08.054
1:02.202	5	1:01.974		14:34:10.028
1:02.555	6	1:02.089	+0.115	14:35:12.117
1:02.303	7	1:02.202	+0.228	14:36:14.319
1:02.116 +0.142 14:39:21.293 Cherry 1:05.010 +3.643 14:30:01.095 1:02.545 +1.178 14:31:03.640 1:02.210 +0.843 14:32:05.850 1:02.227 +1.360 14:33:08.577 1:02.213 +0.846 14:34:10.790 1:02.180 +0.813 14:35:12.970 1:01.969 +0.602 14:36:14.939 1:02.513 +1.146 14:37:17.452 1:03.127 +1.760 14:38:20.579 1:01.367 Neill 1:19.590 +17.135 14:30:14.521 1:07.482 +5.027 14:31:22.003 1:03.333 +0.878 14:32:25.336 1:03.628 +1.173 14:33:28.964 1:03.720 +1.265 14:34:32.684 1:03.720 +1.265 14:34:32.684 1:02.869 +0.414 14:35:35.553 1:02.882 +0.427 14:36:38.435 1:02.566 +0.111 14:38:43.797	8	1:02.555	+0.581	14:37:16.874
Cherry 1:05.010	9	1:02.303	+0.329	14:38:19.177
1:05.010 +3.643 14:30:01.095 1:02.545 +1.178 14:31:03.640 1:02.727 +1.360 14:33:08.577 1:02.213 +0.846 14:34:10.790 1:02.180 +0.813 14:35:12.970 1:01.969 +0.602 14:36:14.939 1:02.513 +1.146 14:37:17.452 1:03.127 +1.760 14:38:20.579 1301.367 Neill 1:19.590 +17.135 14:30:14.521 1:07.482 +5.027 14:31:22.003 1:03.333 +0.878 14:32:25.336 1:03.628 +1.173 14:33:28.964 1:03.720 +1.265 14:34:32.684 1:02.869 +0.414 14:35:35.553 1:02.882 +0.427 14:36:38.435 1:02.566 +0.111 14:38:43.797	10	1:02.116	+0.142	14:39:21.293
1:05.010 +3.643 14:30:01.095 1:02.545 +1.178 14:31:03.640 1:02.727 +1.360 14:33:08.577 1:02.213 +0.846 14:34:10.790 1:02.180 +0.813 14:35:12.970 1:01.969 +0.602 14:36:14.939 1:02.513 +1.146 14:37:17.452 1:03.127 +1.760 14:38:20.579 1301.367 Neill 1:19.590 +17.135 14:30:14.521 1:07.482 +5.027 14:31:22.003 1:03.333 +0.878 14:32:25.336 1:03.628 +1.173 14:33:28.964 1:03.720 +1.265 14:34:32.684 1:02.869 +0.414 14:35:35.553 1:02.882 +0.427 14:36:38.435 1:02.566 +0.111 14:38:43.797	(55) Denni	s Cherry		
1:02.545	1		+3.643	14:30:01.095
1:02.210 +0.843 14:32:05.850 1:02.727 +1.360 14:33:08.577 1:02.213 +0.846 14:34:10.790 1:02.180 +0.813 14:35:12.970 1:01.969 +0.602 14:36:14.939 1:02.513 +1.146 14:37:17.452 1:03.127 +1.760 14:38:20.579 1:01.367 Neill 1:19.590 +17.135 14:30:14.521 1:07.482 +5.027 14:31:22.003 1:03.333 +0.878 14:32:25.336 1:03.628 +1.173 14:33:28.964 1:03.720 +1.265 14:34:32.684 1:02.869 +0.414 14:35:35.553 1:02.882 +0.427 14:36:38.435 1:02.566 +0.111 14:38:43.797	2	1:02.545		
1:02.727 +1.360	3			
1:02.213	4			
1:02.180 +0.813 14:35:12.970 1:01.969 +0.602 14:36:14.939 1:02.513 +1.146 14:37:17.452 1:03.127 +1.760 14:38:20.579 1:01.367 Neill 1:19.590 +17.135 14:30:14.521 1:07.482 +5.027 14:31:22.003 1:03.333 +0.878 14:32:25.336 1:03.628 +11.173 14:33:28.964 1:03.720 +12.65 14:34:32.684 1:02.869 +0.414 14:35:35.553 1:02.882 +0.427 14:36:38.435 1:02.882 +0.427 14:36:38.435 1:02.566 +0.111 14:38:43.797	5			
1:01.969 +0.602 14:36:14.939 1:02.513 +1.146 14:37:17.452 1:03.127 +1.760 14:38:20.579 1:01.367 Neill 1:19.590 +17.135 14:30:14.521 1:07.482 +5.027 14:31:22.003 1:03.333 +0.878 14:32:25.336 1:03.628 +11.173 14:33:28.964 1:03.720 +12.65 14:34:32.684 1:02.869 +0.414 14:35:35.553 1:02.882 +0.427 14:36:38.435 1:02.566 +0.341 14:37:41.231 1:02.566 +0.111 14:38:43.797	6			
1:02.513	7			
1:03.127 +1.760 14:38:20.579 14:39:21.946 Neill 1:19.590 +17.135 14:30:14.521 1:07.482 +5.027 14:31:22.003 1:03.333 +0.878 14:32:25.336 1:03.628 +1.173 14:33:28.964 1:03.720 +1.265 14:34:32.684 1:02.869 +0.414 14:35:35.553 1:02.882 +0.427 14:36:38.435 1:02.796 +0.341 14:37:41.231 1:02.566 +0.111 14:38:43.797	8			
1:01.367 14:39:21.946 Neill 1:19.590 +17.135 14:30:14.521 1:07.482 +5.027 14:31:22.003 1:03.333 +0.878 14:32:25.336 1:03.628 +1.173 14:33:28.964 1:03.720 +1.265 14:34:32.684 1:02.869 +0.414 14:35:35.553 1:02.882 +0.427 14:36:38.435 1:02.796 +0.341 14:37:41.231 1:02.566 +0.111 14:38:43.797	9			
1:19.590 +17.135 14:30:14.521 1:07.482 +5.027 14:31:22.003 1:03.333 +0.878 14:32:25.336 1:03.628 +1.173 14:33:28.964 1:03.720 +1.265 14:34:32.684 1:02.869 +0.414 14:35:35.553 1:02.882 +0.427 14:36:38.435 1:02.796 +0.341 14:37:41.231 1:02.566 +0.111 14:38:43.797	10			
1:19.590 +17.135 14:30:14.521 1:07.482 +5.027 14:31:22.003 1:03.333 +0.878 14:32:25.336 1:03.628 +1.173 14:33:28.964 1:03.720 +1.265 14:34:32.684 1:02.869 +0.414 14:35:35.553 1:02.882 +0.427 14:36:38.435 1:02.796 +0.341 14:37:41.231 1:02.566 +0.111 14:38:43.797	(30) John (O'Neill		
1:07.482 +5.027 14:31:22.003 1:03.333 +0.878 14:32:25.336 1:03.628 +1.173 14:33:28.964 1:03.720 +12.65 14:34:32.684 1:02.869 +0.414 14:35:35.553 1:02.882 +0.427 14:36:38.435 1:02.796 +0.341 14:37:41.231 1:02.566 +0.111 14:38:43.797	1		+17.135	14:30:14.521
1:03.333 +0.878 14:32:25:336 1:03.628 +1.173 14:33:28.964 1:02.720 +1.265 14:34:32:684 1:02.869 +0.414 14:35:35.553 1:02.882 +0.427 14:36:38.435 1:02.796 +0.341 14:37:41.231 1:02.566 +0.111 14:38:43.797	2			
1:03.628 +1.173 14:33:28.964 1:03.720 +1.265 14:34:32.684 1:02.869 +0.414 14:35:35.553 1:02.882 +0.427 14:36:38.435 1:02.796 +0.341 14:37:41.231 1:02.566 +0.111 14:38:43.797	3			
1:03.720 +1.265 14:34:32.684 1:02.869 +0.414 14:36:35.553 1:02.882 +0.427 14:36:38.435 1:02.796 +0.341 14:37:41.231 1:02.566 +0.111 14:38:43.797	4			
1:02.869 +0.414 14:35:35.553 1:02.882 +0.427 14:36:38.435 1:02.796 +0.341 14:37:41.231 1:02.566 +0.111 14:38:43.797	5			
1:02.882 +0.427 14:36:38.435 1:02.796 +0.341 14:37:41.231 1:02.566 +0.111 14:38:43.797	6			
1:02.796 +0.341 14:37:41.231 1:02.566 +0.111 14:38:43.797	7			
1:02.566 +0.111 14:38:43.797	8			
	9			
	10		•	

Results provisional until the conclusion of judicial and technical matters

Orbits

Chief Timekeeper: D.Bradfield

Clerk of the Course:

www.mylaps.com

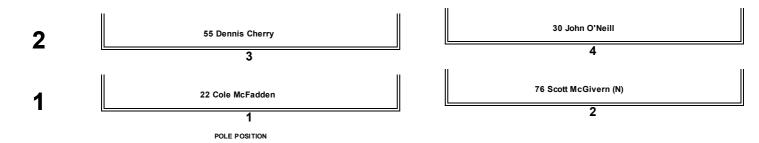


Mini Max Kirkistown Short Circuit Kart 0.706 miles

Final (R18) 23/07/2022 14:40

Race (10:00 and 1 Laps) started at 15:42:32





Results provisional until the conclusion of judicial and technical matters

Orbits

Chief Timekeeper: D.Bradfield

Clerk of the Course:

www.mylaps.com

Live timing available at timing.rhwright.co.uk



Sorted on Laps

Mini Max Kirkistown Short Circuit Kart 0.706 miles

Final (R18) 23/07/2022 14:40

Race (10:00 and 1 Laps) started at 15:42:32

Pos	No.	Name	Make	Laps	Total Tm	Best Tm	Best Speed	In Lap	Avg. Speed
1	22	Cole McFadden	Kosmic	12	11:27.081	56.646	44.862	11	44.383
2	30	John O'Neill	Tony Kart	12	11:32.867	56.998	44.585	5	44.013
3	76	Scott McGivern (N)	Tony Kart	12	11:51.237	58.742	43.261	11	42.876
4	55	Dennis Cherry	Tony Kart Rotax	12	11:51.724	58.475	43.459	10	42.846

 Margin of Victory
 Avg. Speed
 Best Lap Tm
 Best Speed
 Best Lap by

 5.786
 44.383
 56.646
 44.862
 22 - Cole McFadden

Results provisional until the conclusion of judicial and technical matters

Orbits

www.mylaps.com

Printed: 23/07/2022 15:54:36



Mini Max Kirkistown Short Circuit Kart 0.706 miles Final (R18) Race (10:00 and 1 Laps) started at 15:42:32

Lap Tm Diff Time of Day Lap Tm Diff Time of Day Lap Lap Tm Diff Time Time of Day Lap Lap Tm Diff Time Time Time Time Time Time Time Time
1 58.921 +2.275 15:43:32.076 2 57.469 +0.823 15:44:29.545 3 56.998 +0.352 15:45:26.543 4 57.137 +0.491 15:46:23.680 5 57.368 +0.722 15:47:21.048 6 56.898 +0.252 15:48:17.946 7 57.043 +0.397 15:49:14.989 8 57.258 +0.612 15:50:12.247 9 56.813 +0.167 15:51:09.060 0 56.819 +0.173 15:52:05.879 1 56.546 15:53:05.255 2 57.069 +0.423 15:53:59.594
2 57.469 +0.823 15:44:29.545 3 56.998 +0.352 15:45:26.543 4 57.137 +0.491 15:46:23.680 5 57.368 +0.722 15:47:21.048 6 56.898 +0.252 15:48:17.946 7 57.043 +0.397 15:49:14.989 8 57.258 +0.612 15:50:12.247 9 56.813 +0.167 15:51:09.060 0 56.819 +0.173 15:52:05.879 1 56.646 15:53:02.525 2 57.069 +0.423 15:53:59.594
3
4 57.137 +0.491 15:46:23.680 5 57.368 +0.722 15:47:21.048 6 56.898 +0.252 15:48:17.946 7 57.043 +0.397 15:49:14.989 8 57.258 +0.612 15:50:12.247 9 56.813 +0.167 15:51:90.60 0 56.819 +0.173 15:52:05.879 1 56.546 15:53:59.594 cohn O'Neill 1 59.973 +2.975 15:43:33.532
5
6
8
9
0
1
2 57.069 +0.423 15:53:59.594 ohn O'Neill 1 59.973 +2.975 15:43:33.532
ohn O'Neill 1 59.973 +2.975 15:43:33.532
1 59.973 +2.975 15:43:33.532
1 59.973 +2.975 15:43:33.532
2 57.263 +0.265 15:44:30.795
3 57.513 +0.515 15:45:28.308
4
5 56.998 15:47:22.833
6 57.310 +0.312 15:48:20.143
7 57.348 +0.350 15:49:17:491
8 57.347 +0.349 15:50:14.838 9 57.374 +0.376 15:51:12212
0 57.135 +0.137 15:52:09.347
1 57.783 +0.785 15:53:07:130
2 58.250 +1.252 15:54:05.380
Control McGivern (N)
1 1:00.718 +1.976 15:43:33.999 2 59.301 +0.559 15:44:33.300
3 58.974 +0.232 15:45:32.274
4 59.048 +0.306 15:46:31.322
5 59.340 +0.598 15:47:30.662
6 59.283 +0.541 15:48:29.945
7 59.113 +0.371 15:49:29.058
8 58.936 +0.194 15:50:27.994
9 59.088 +0.346 15:51:27.082
059.035 +0.293
1
2 58.891 +0.149 15:54:23.750
Dennis Cherry
1 1:01.960 +3.485 15.43:35.318
2 59.302 +0.827 15:44:34.620
3 59.615 +1.140 15:45:34.235
4 1:00.001 +1.526 15:46:34:236 5 8 9.63 4 9.639 4 9.659 4 5 9.63 4 9.659 4 5 9.63 4 9.659 4 9.
5 59.063 +0.588 15:47:33.299 6 58.767 +0.292 15:48:32.066
7 59.034 +0.559 15:49:31.100
8 58.612 +0.137 15:50:29712
9 58.935 +0.460 15:51:28647
0 58.475 15.52:27.122
1 58.532 +0.057 15:53:25.654
2 58.583 +0.108 15:54:24.237
l '

Results provisional until the conclusion of judicial and technical matters

Orbits

Chief Timekeeper: D.Bradfield

Clerk of the Course:

www.mylaps.com

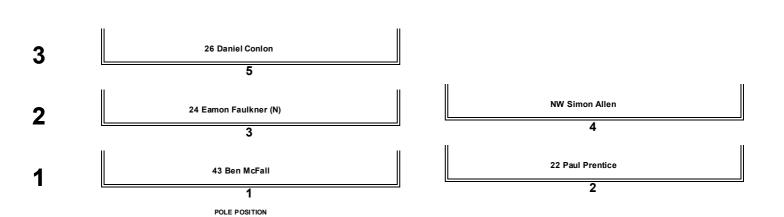
Live timing available at timing.rhwright.co.uk



Rotax Snr Max Kirkistown Short Circuit Kart 0.706 miles

Heat 1 (R4) 23/07/2022 11:20

Race (8:00 and 1 Laps) started at 11:47:04



Results provisional until the conclusion of judicial and technical matters

Orbits

www.mylaps.com

Chief Timekeeper: D.Bradfield

Live timing available at timing.rhwright.co.uk

Clerk of the Course:

Licensed to: R.H.Wright Timing

Printed: 23/07/2022 19:07:43



Rotax Snr Max

Sorted on Laps

Kirkistown Short Circuit Kart 0.706 miles

Heat 1 (R4) 23/07/2022 11:20

Race (8:00 and 1 Laps) started at 11:47:04

Pos	No.	Name	Make	Laps	Total Tm	Best Tm	Best Speed	In Lap	Avg. Speed
1	26	Daniel Conlon	Tony Kart CY60302	10	9:06.019	54.040	47.025	3	46.541
2	43	Ben McFall	Tony Kart Evo	10	9:07.645	54.146	46.933	3	46.403
3	22	Paul Prentice	Tony EVR racer	10	9:13.390	54.697	46.460	7	45.921
4	NW	Simon Allen	Tony Kart 401S	10	9:18.152	55.126	46.099	9	45.530
5	24	Eamon Faulkner (N)	Tony Kart	10	9:50.755	55.740	45.591	2	43.017

 Margin of Victory
 Avg. Speed
 Best Lap Tm
 Best Speed
 Best Lap by

 1.626
 46.541
 54.040
 47.025
 26 - Daniel Conlon

Results provisional until the conclusion of judicial and technical matters

Orbits

Chief Timekeeper: D.Bradfield

Clerk of the Course:

www.mylaps.com



Rotax Snr Max Kirkistown Short Circuit Kart 0.706 miles Heat 1 (R4) 23/07/2022 11:20 Race (8:00 and 1 Laps) started at 11:47:04 Time of Day Diff Time of Day Lap Time of Day Lap Lap Tm (26) Daniel Conlon 54.228 +0.188 11:48:55.787 54.040 11:49:49.827 +0.649 11:50:44.516 54.371 +0.331 11:51:38.887 54.355 +0.315 11:52:33.242 54.413 11:53:27.655 54.078 +0.038 11:54:21.733 54.449 +0.409 11:55:16.182 +0.458 11:56:10.680 (43) Ben McFall 54.528 +0.382 11:48:55.514 54.146 11:49:49.660 54.454 +0.308 11:51:38.743 54.440 +0.294 11:52:33.183 55.041 11:53:28.224 +0.895 54.414 +0.268 11:54:22.638 54.753 +0.607 11:55:17.391 11:56:12.306 10 54.915 +0.769 (22) Paul Prentice 11:48:02.96 55.192 +0.495 11:48:58.159 55.448 +0.751 11:49:53.607 +0.797 11:50:49.101 55.097 +0.400 11:51:44.198 54.863 +0.166 11:52:39.061 54.697 11:53:33.758 +0.074 11:54:28.529 54.725 +0.028 11:55:23.254 10 54.797 +0.100 11:56:18.051 (NW) Simon Allen 11:48:03.568 55.673 +0.547 11:48:59.241 55.603 +0.477 11:49:54.844 55.147 +0.021 11:50:49.991 55.792 +0.666 11:51:45.783 55.390 +0.264 11:52:41.173 55.424 +0.298 11:53:36.597 55.799 +0.673 11:54:32.396 55.126 55.291 11:55:27.522 +0.165 11:56:22.813 (24) Eamon Faulkner (N) 11:48:17.204 15.032 11:49:12.944 56.229 +0.489 11:50:09.173 55.988 +0.248 11:51:05.161 56.484 +0.744 11:52:01.645 56.481 +0.741 11:52:58.126 56.408 +0.668 11:53:54.534 1:02.670 +6.930 11:54:57.204 56.205 +0.465 11:55:53.409 +6.267 11:56:55.416 10 1:02.007

Results provisional until the conclusion of judicial and technical matters

Orbits

Chief Timekeeper: D.Bradfield

Clerk of the Course:

www.mylaps.com

Live timing available at timing.rhwright.co.uk

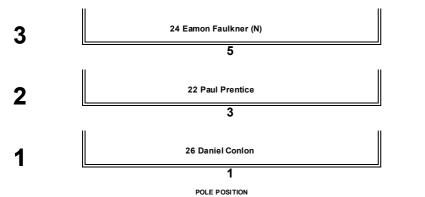


Rotax Snr Max Kirkistown Short Circuit Kart 0.706 miles

Heat 2 (R9) 23/07/2022 12:15

Race (8:00 and 0 Laps) started at 12:50:23





A 43 Ben McFall

Results provisional until the conclusion of judicial and technical matters

Orbits

Chief Timekeeper: D.Bradfield

Clerk of the Course:

www.mylaps.com

Live timing available at timing.rhwright.co.uk



Rotax Snr Max

Sorted on Laps

Kirkistown Short Circuit Kart 0.706 miles

Heat 2 (R9) 23/07/2022 12:15

Race (8:00 and 0 Laps) started at 12:50:23

Pos	No.	Name	Make	Laps	Total Tm	Best Tm	Best Speed	In Lap	Avg. Speed
1	43	Ben McFall	Tony Kart Evo	10	8:22.788	49.672	51.160	4	50.543
2	26	Daniel Conlon	Tony Kart CY60302	10	8:24.894	49.783	51.046	6	50.332
3	NW	Simon Allen	Tony Kart 401S	10	8:33.757	50.531	50.291	9	49.464
4	22	Paul Prentice	Tony EVR racer	10	8:33.883	50.353	50.468	6	49.452
5	24	Eamon Faulkner (N)	Tony Kart	10	8:37.657	50.894	49.932	6	49.091

 Margin of Victory
 Avg. Speed
 Best Lap Tm
 Best Speed
 Best Lap by

 2.106
 50.543
 49.672
 51.160
 43 - Ben McFall

Results provisional until the conclusion of judicial and technical matters

Orbits

Chief Timekeeper: D.Bradfield

Clerk of the Course:

www.mylaps.com



Rotax Snr Max Kirkistown Short Circuit Kart 0.706 miles Heat 2 (R9) Race (8:00 and 0 Laps) started at 12:50:23

Lap	Lap Tm	Diff	Time of Day
Lup	Lup IIII	5	Time of Buy
3) Ben Mo			107117117
1 2	51.528 50.169	+1.856 +0.497	12:51:17.145 12:52:07.314
3	50.049	+0.497	12:52:57.363
4	49.672	. 0.011	12:53:47.035
5	49.859	+0.187	12:54:36.894
6	49.882	+0.210	12:55:26.776
7	49.751	+0.079	12:56:16.527
8	49.703	+0.031	12:57:06.230
9	49.926	+0.254	12:57:56.156
10	50.254	+0.582	12:58:46.410
(26) Daniel	Conlon		
1	51.695	+1.912	12:51:17.337
2	50.569	+0.786	12:52:07.906
3	50.243	+0.460	12:52:58.149
4	50.097	+0.314	12:53:48.246
5	50.012	+0.229	12:54:38.258
6	49.783	.0.200	12:55:28.041
7 8	50.052	+0.269	12:56:18.093
9	50.113 50.025	+0.330 +0.242	12:57:08.206 12:57:58.231
10	50.025	+0.242	12:58:48.516
(NW) Simon		10 440	19-51-19-944
1 2	52.950 50.983	+2.419	12:51:18.811
3	50.983 51.016	+0.452 +0.485	12:52:09.794 12:53:00.810
4	50.938	+0.407	12:53:51.748
5	51.362	+0.407	12:53:51.746
6	51.015	+0.631	12:54:43.110
7	50.890	+0.464	12:56:25.015
8	50.861	+0.330	12:57:15.876
9	50.531	10.000	12:58:06.407
10	50.972	+0.441	12:58:57.379
(00) 5 . 1 5			
(22) Paul Pr	53.465	+3.112	12:51:19.430
2	51.486	+1.133	12:52:10.916
3	51.785	+1.432	12:53:02.701
4	51.315	+0.962	12:53:54.016
5	50.637	+0.284	12:54:44.653
6	50.353		12:55:35.006
7	50.443	+0.090	12:56:25.449
8	50.620	+0.267	12:57:16.069
9	50.658	+0.305	12:58:06.727
10	50.778	+0.425	12:58:57.505
(24) Eams =	Faulkner (N)		
(24) Eamon	Faulkner (N) 53.631	+2.737	12:51:19.929
2	51.796	+0.902	12:52:11.725
3	51.451	+0.557	12:53:03.176
4	51.443	+0.549	12:53:54.619
4			12:54:45.539
	50.920	+0.026	
5	50.920	+0.026	12:55:36.433
		+0.026	12:55:36.433 12:56:27.646
5 6 7	50.920 50.894 51.213	+0.319	12:56:27.646
5 6	50.920 50.894		

Results provisional until the conclusion of judicial and technical matters

Orbits

Chief Timekeeper: D.Bradfield

Clerk of the Course:

www.mylaps.com

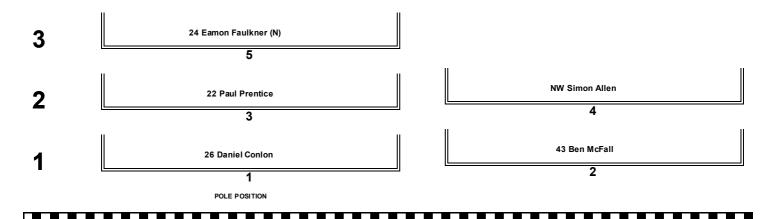
Live timing available at timing.rhwright.co.uk



Rotax Snr Max Kirkistown Short Circuit Kart 0.706 miles

Pre-Final (R14) 23/07/2022 13:48

Race (9:00 and 1 Laps) started at 14:44:28



Results provisional until the conclusion of judicial and technical matters

Orbits

Chief Timekeeper: D.Bradfield

Live timing available at timing.rhwright.co.uk

Clerk of the Course:

www.mylaps.com

Printed: 23/07/2022 19:08:10



Rotax Snr Max

Sorted on Laps

Kirkistown Short Circuit Kart 0.706 miles

Pre-Final (R14) 23/07/2022 13:48

Race (9:00 and 1 Laps) started at 14:44:28

Pos	No.	Name	Make	Laps	Total Tm	Best Tm	Best Speed	In Lap	Avg. Speed
1	26	Daniel Conlon	Tony Kart CY60302	11	10:10.765	55.090	46.129	2	45.768
2	43	Ben McFall	Tony Kart Evo	11	10:14.248	55.331	45.928	10	45.509
3	22	Paul Prentice	Tony EVR racer	11	10:19.520	55.498	45.790	8	45.121
4	NW	Simon Allen	Tony Kart 401S	11	10:25.130	56.155	45.254	10	44.717
5	24	Eamon Faulkner (N)	Tony Kart	11	10:51.876	58.301	43.588	10	42.882

Margin of Victory	Avg. Speed	Best Lap Tm	Best Speed	Best Lap by	
3 483	45 768	55 090	46 129	26 - Daniel Conlon	

Results provisional until the conclusion of judicial and technical matters

Orbits

Chief Timekeeper: D.Bradfield



Rotax Snr Max Kirkistown Short Circuit Kart 0.706 miles Pre-Final (R14) 23/07/2022 13:48 Race (9:00 and 1 Laps) started at 14:44:28 Time of Day Diff Time of Day Lap Diff Time of Day Lap Lap Tm (26) Daniel Conlon 55.090 14:46:21.201 +0.408 14:47:16.699 55.498 +0.394 14:48:12.183 55.234 +0.144 14:49:07.417 55.240 +0.150 14:50:02.657 +0.236 14:50:57.983 55.471 +0.381 14:51:53.454 55.222 +0.132 14:52:48.676 +0.220 14:53:43.986 11 55.428 +0.338 14:54:39.414 (43) Ben McFall 56.269 14:45:26.563 55.677 +0.346 14:46:22.240 +0.246 14:47:17.817 55.422 +0.091 14:48:13.239 55.409 +0.078 14:49:08.648 56.172 14:50:04.820 +0.841 55.663 +0.332 14:51:00.483 55.586 +0.255 14:51:56.069 +0.292 14:52:51.692 10 55.331 14:53:47.023 11 +0.543 14:54:42.897 (22) Paul Prentice 57.133 14:45:27.555 56.292 +0.794 14:46:23.847 56.730 +1.232 14:47:20.577 56.193 +0.695 14:48:16.770 +0.742 56.240 14:49:13.010 56.052 +0.554 14:50:09.062 55.913 +0.415 14:51:04.975 14:52:00.473 55.498 +0.359 14:52:56.330 10 55.991 +0.493 14:53:52.321 55.848 +0.350 14:54:48.169 (NW) Simon Allen 14:45:28.824 56.870 +0.715 14:46:25.694 57.126 +0.971 14:47:22.820 56.232 +0.077 14:48:19.052 56.594 +0.439 14:49:15.646 56.446 +0.291 14:50:12.092 56.416 +0.261 14:51:08.508 56.359 +0.204 14:52:04.867 56.336 +0.181 14:53:01.203 14:53:57.358 10 56.155 +0.266 14:54:53.779 (24) Eamon Faulkner (N) 14:45:30.912 58.606 +0.305 14:46:29.518 58.411 +0.110 14:47:27.929 59.068 +0.767 14:48:26.997 58.969 +0.668 14:49:25.966 58.542 +0.241 14:50:24.508 1:01.044 +2.743 14:51:25.552 58.482 +0.181 14:52:24.034 59.578 14:53:23.612 +1.277 14:54:21.913 +0.311 14:55:20.525

Results provisional until the conclusion of judicial and technical matters

Orbits

Chief Timekeeper: D.Bradfield

Printed: 23/07/2022 19:01:21

Clerk of the Course:

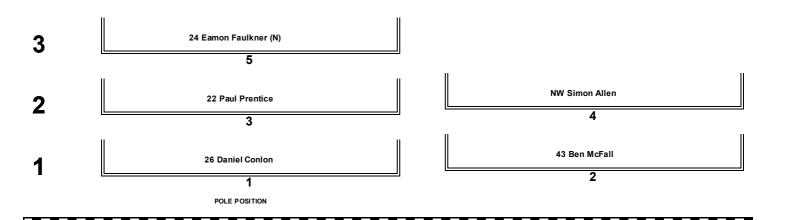
www.mylaps.com



Rotax Snr Max Kirkistown Short Circuit Kart 0.706 miles

Final (R19) 23/07/2022 15:00

Race (10:00 and 1 Laps) started at 16:00:24



Results provisional until the conclusion of judicial and technical matters

Orbits

Chief Timekeeper: D.Bradfield

Clerk of the Course:

www.mylaps.com

Live timing available at timing.rhwright.co.uk



Rotax Snr Max

Final (R19)

Sorted on Laps

Kirkistown Short Circuit Kart 0.706 miles 23/07/2022 15:00

Race (10:00 and 1 Laps) started at 16:00:24

Pos	No.	Name	Make	Laps	Total Tm	Best Tm	Best Speed	In Lap	Avg. Speed
1	22	Paul Prentice	Tony EVR racer	13	11:08.456	50.497	50.325	13	49.422
2	NW	Simon Allen	Tony Kart 401S	13	11:10.695	50.581	50.241	11	49.257
3	43	Ben McFall	Tony Kart Evo	13	11:11.136	50.247	50.575	3	49.224
4	24	Eamon Faulkner (N)	Tony Kart	11	9:33.509	51.442	49.400	10	48.741
5	26	Daniel Conlon	Tony Kart CY60302	5	4:13.629	50.207	50.615	5	50.098

Announcements

No 43 +5 secs. Incorrect position front fairing (U17.5.5)

Margin of Victory	Avg. Speed	Best Lap Tm	Best Speed	Best Lap by
2.239	49.422	50.207	50.615	26 - Daniel Conlon

Results provisional until the conclusion of judicial and technical matters

Orbits

Chief Timekeeper: D.Bradfield

Clerk of the Course:

www.mylaps.com



Rotax Snr Max

Final (R19) 23/07/2022 15:00 Race (10:00 and 1 Laps) started at 16:00:24 Time of Day Diff Time of Day Lap Time of Day Lap Lap Tm (22) Paul Prentice 52.001 +1.504 16:02:11.531 51.477 +0.980 16:03:03.008 51.639 16:03:54.647 51.206 +0.709 16:04:45.853 51.409 +0.912 16:05:37.262 +1.022 16:06:28.781 50.858 +0.361 16:07:19.639 50.853 +0.356 16:08:10.492 10 16:09:01.181 11 50.661 +0.164 16:09:51.842 12 50.788 +0.291 16:10:42.630 50.497 16:11:33.127 (NW) Simon Allen 52.257 +1.676 16:02:12.028 51.381 +0.800 16:03:03.409 +0.818 51.311 +0.730 16:04:46.119 51.461 +0.880 16:05:37.580 51.475 16:06:29.055 +0.894 50.864 +0.283 16:07:19.919 51.053 +0.472 16:08:10.972 16:09:01.755 10 +0.202 11 50.581 16:09:52.336 12 51.002 +0.421 16:10:43.338 16:11:35.366 52.028 +1.447 (43) Ben McFall 50 744 +0.497 16:02:08.087 50.247 50.408 16:02:58.334 +0.161 16:03:48.742 50.406 +0.159 16:04:39.148 50.377 +0.130 16:05:29.525 51.800 +1.553 16:06:21.325 52.713 +2.466 16:07:14.038 52.891 +2.644 16:08:06.929 10 50.963 +0.716 16:08:57.892 11 50.486 +0.239 16:09:48.378 12 50.733 +0.486 16:10:39.111 13 +1.449 16:11:30.807 51.696 (24) Eamon Faulkner (N) 16:01:20.283 53.756 52.264 +0.822 16:02:12.547 52.031 +0.589 16:03:04.578 51.558 +0.116 16:03:56.136 51.564 +0.122 16:04:47.700 51.485 +0.043 16:05:39.185 52.188 +0.746 16:06:31.373 51.454 +0.012 16:07:22.827 51.522 +0.080 16:08:14.349 16:09:05.791 10 51.442 +0.947 16:09:58.180 (26) Daniel Conlon 50.626 +0.419 16:02:07.587 50.253 16:02:57.840 +0.046 50.253 16:03:48.093 50.207 16:04:38.300

Kirkistown Short Circuit Kart 0.706 miles

Results provisional until the conclusion of judicial and technical matters

Orbits

www.mylaps.com

Chief Timekeeper: D.Bradfield

Printed: 23/07/2022 19:01:32

Clerk of the Course:

Licensed to: