

Sorted on Laps

Kirkistown 500 MRCI 1.512 miles

Race 1 (R1)

Superkarts

28/08/2021 09:15

Race (8:00 Time) started at 9:33:21

Pos	No.	Name	Make	Laps	Total Tm	Best Tm	Best Speed	In Lap	Avg. Speed
125 Sup	erkarts	s							
1	53	Alan Crossen	Anderson DEA	8	8:08.399	1:00.186	90.437	7	89.157
2	40	Aaron Newell	Anderson TM	8	8:13.830	1:00.748	89.600	7	88.176
3	54	Peter Crossen	Anderson DEA	8	8:13.949	1:00.632	89.771	5	88.155
4	74	Jonathan Bell	Anderson IAME	8	8:15.113	1:00.979	89.261	7	87.948
5	55	Ross Witherow	Anderson TM	8	8:35.444	1:01.418	88.623	6	84.479
6	25	Noel Lindsay	F1 TM	8	8:38.258	1:03.475	85.751	3	84.020
7	19	Philip Mills	Anderson TM	8	8:52.428	1:05.314	83.336	8	81.784
8	51	Geoffrey Simms	F1 TM	8	8:52.725	1:05.314	83.336	7	81.739
Not clas	sified								
DNF	17	Scott Greenaway	Anderson TM				-	0	-
250 Sup	erkarts	5							
1	27	Alan Witherow	Anderson PVP	9	8:32.296	56.237	96.787	8	95.623
2	43	Brian Jones	Anderson PVP	9	8:32.493	56.239	96.784	5	95.586
3	99	Stuart Coey	Superkart PVP	9	8:32.517	56.283	96.708	3	95.582
4	2	Liam Fox	Anderson FPE	9	8:33.554	56.402	96.504	5	95.389
Not clas	sified								
DNF	83	Colin Menary	Anderson FPE	3	3:00.920	58.547	92.968	2	90.256
DNF	60	Jonathan Adams	Anderson FPE				-	0	-
DNF	72	Richard Dewart	Superkart VM				-	0	-
DNF	75	Michael Curran	Anderson VM				-	0	-

Margin of Victory	Avg. Speed	Best Lap Tm	Best Speed	Best Lap by
0.197	95.623	56.237	96.787	27 - Alan Witherow

Results provisional until the conclusion of judicial and technical matters

Clerk of the Course:

Live timing available at timing.rhwright.co.uk

Printed: 28/08/2021 09:43:14

Chief Timekeeper: D.Bradfield

 ~ 181

www.mylaps.com




Kirkistown 500 MRCI 1.512 miles **Superkarts**

Race 1 (R1)



28/08/2021 09:15



			at 9:33:21									
Lap	Lap Tm	Diff	Time of Day	Lap	Lap Tm	Diff	Time of Day	I	Lap	Lap Tm	Diff	Tim
7) Alan W	/itherow			(74) Jonat	han Bell							
1	59.513	+3.276	9:34:21.117	1	1:03.127	+2.148	9:34:28.313					
2	56.267	+0.030	9:35:17.384	2	1:01.039	+0.060	9:35:29.352					
3	56.580	+0.343	9:36:13.964	3	1:01.458	+0.479	9:36:30.810					
4	56.267	+0.030	9:37:10.231	4	1:01.393	+0.414	9:37:32.203					
5	56.425	+0.188	9:38:06.656	5	1:01.068	+0.089	9:38:33.271					
6	56.454	+0.217	9:39:03.110	6	1:01.042	+0.063	9:39:34.313					
7	56.578	+0.341	9:39:59.688	7	1:00.979		9:40:35.292					
8	56.237	10.541	9:40:55.925	8	1:01.069	+0.090	9:41:36.361					
		14 202		_								
9	57.619	+1.382	9:41:53.544	(55) Ross	Witherow							
43) Brian J	longe			1	1:03.297	+1.879	9:34:28.977					
43) Dilali J	59.580	12 244	9:34:21.080	2	1:01.669	+0.251	9:35:30.646					
1		+3.341		3	1:02.484	+1.066	9:36:33.130					
2	57.299	+1.060	9:35:18.379	4	1:01.868	+0.450	9:37:34.998					
3	56.603	+0.364	9:36:14.982									
4	56.360	+0.121	9:37:11.342	5	1:01.478	+0.060	9:38:36.476					
5	56.239		9:38:07.581	6	1:01.418		9:39:37.894					
6	56.493	+0.254	9:39:04.074	7	1:15.324	+13.906	9:40:53.218					
7	56.498	+0.259	9:40:00.572	8	1:03.474	+2.056	9:41:56.692					
8	56.457	+0.218	9:40:57.029									
9	56.712	+0.473	9:41:53.741	(25) Noel I	Lindsay							
				1	1:04.358	+0.883	9:34:30.094					
9) Stuart (Coev			2	1:03.636	+0.161	9:35:33.730					
1	58.770	+2.487	9:34:20.086	3	1:03.475		9:36:37.205					
2	56.875	+0.592	9:35:16.961	4	1:04.129	+0.654	9:37:41.334					
3	56.283	10.552	9:36:13.244	5	1:04.391	+0.916	9:38:45.725					
4		.0.224		6	1:04.165	+0.690	9:39:49.890					
	56.507	+0.224	9:37:09.751	7	1:04.000	+0.525	9:40:53.890					
5	56.873	+0.590	9:38:06.624	8	1:05.616	+2.141	9:41:59.506					
6	56.951	+0.668	9:39:03.575	0	1.05.010	72.141	9.41.59.500					
7	56.673	+0.390	9:40:00.248	(40) Ph III-	NATU -							
8	56.450	+0.167	9:40:56.698	(19) Philip								
9	57.067	+0.784	9:41:53.765	1	1:07.491	+2.177	9:34:33.456					
				2	1:06.349	+1.035	9:35:39.805					
2) Liam Fo	X			3	1:05.749	+0.435	9:36:45.554					
1	59.327	+2.925	9:34:20.575	4	1:05.887	+0.573	9:37:51.441					
2	56.662	+0.260	9:35:17.237	5	1:05.567	+0.253	9:38:57.008					
3	57.067	+0.665	9:36:14.304	6	1:06.006	+0.692	9:40:03.014					
4	56.563	+0.161	9:37:10.867	7	1:05.348	+0.034	9:41:08.362					
5	56.402		9:38:07.269	8	1:05.314		9:42:13.676					
6	56.892	+0.490	9:39:04.161			•						
7	57.622			(51) Geoff	rey Simms							
		+1.220	9:40:01.783	1	1:07.500	+2.186	9:34:33.410					
8	56.439	+0.037	9:40:58.222	2	1:05.825	+0.511	9:35:39.235					
9	56.580	+0.178	9:41:54.802									
				3	1:05.824	+0.510	9:36:45.059					
3) Alan Cr				4	1:06.105	+0.791	9:37:51.164					
1	1:01.940	+1.754	9:34:26.814	5	1:05.480	+0.166	9:38:56.644					
2	1:00.357	+0.171	9:35:27.171	6	1:05.987	+0.673	9:40:02.631					
3	1:00.449	+0.263	9:36:27.620	7	1:05.314		9:41:07.945	1				
4	1:00.349	+0.163	9:37:27.969	8	1:06.028	+0.714	9:42:13.973					
5	1:00.601	+0.415	9:38:28.570									
6	1:00.259	+0.073	9:39:28.829	(83) Colin	Menary							
7	1:00.186		9:40:29.015	1	1:00.330	+1.783	9:34:21.886					
8	1:00.632	+0.446	9:41:29.647	2	58.547		9:35:20.433	1				
J		. 0.740	J J. J. J. J. J. J. J. J. J.	3	1:01.735	+3.188	9:36:22.168					
0) Aaron I	Newell							1				
oj Adi Oli I		+4 007	0.24.27 520									
1	1:02.615	+1.867	9:34:27.520									
2	1:01.472	+0.724	9:35:28.992									
3	1:01.326	+0.578	9:36:30.318					1				
4	1:01.358	+0.610	9:37:31.676									
5	1:00.844	+0.096	9:38:32.520									
6	1:00.856	+0.108	9:39:33.376					1				
7	1:00.748		9:40:34.124									
8	1:00.954	+0.206	9:41:35.078									
4) Date - 2	S											
4) Peter C		14.050	0.24.27.622									
1	1:02.584	+1.952	9:34:27.608									
2	1:01.358	+0.726	9:35:28.966									
3	1:01.505	+0.873	9:36:30.471									
4	1:01.132	+0.500	9:37:31.603					1				
5	1:00.632		9:38:32.235									
6	1:00.787	+0.155	9:39:33.022									
7	1:00.829	+0.197	9:40:33.851					1				
8	1:01.346			1				I				
	1.01.340	+0.714	9:41:35.197	1				•				

Results provisional until the conclusion of judicial and technical matters

Live timing available at timing.rhwright.co.uk

Printed: 29/08/2021 10:48:22

Chief Timekeeper: D.Bradfield

Clerk of the Course:

www.mylaps.com Licensed to: R.H.Wright Timing

Orbits



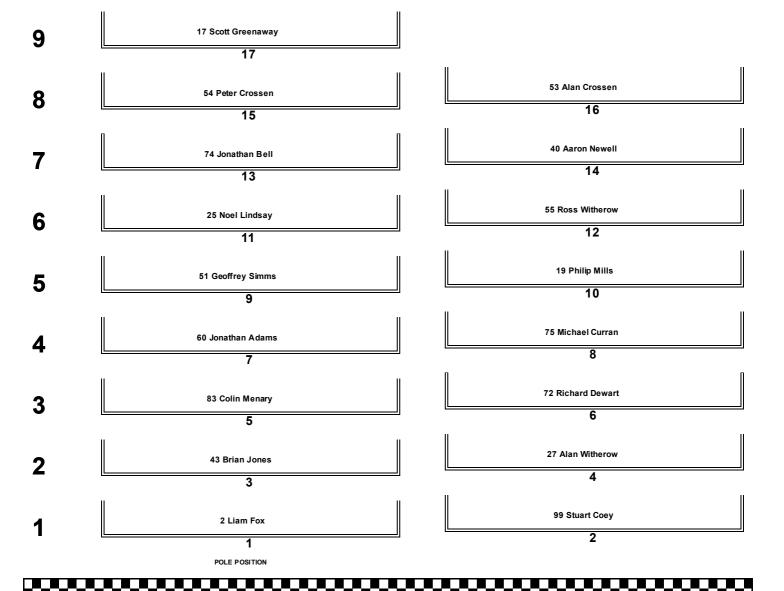
Superkarts

Kirkistown 500 MRCI 1.512 miles

Race 2 (R9)

28/08/2021 13:15

Race (8:00 Time) started at 14:04:02



Results provisional until the conclusion of judicial and technical matters

Orbita

Chief Timekeeper: D.Bradfield

Clerk of the Course:

Live timing available at timing.rhwright.co.uk

Printed: 29/08/2021 10:49:38

Short

 $\label{eq:www.mylaps.com} \mbox{\sc Licensed to: } \mbox{\sc R.H.Wright Timing}$



Sorted on Laps

Kirkistown 500 MRCI 1.512 miles

Superkarts
Race 2 (R9)

28/08/2021 13:15

Race (8:00 Time) started at 14:04:02

No.	Name	Make	Laps	Total Tm	Best Tm	Best Speed	In Lap	Avg. Speed
erkarts	5							
		Anderson DFA	9	9:29.117	1:02.221	87.479	9	86.076
								85.740
							-	85.643
								84.119
								81.819
	-							81.425
								80.421
19	Philip Milis	Anderson TM	8	9:01.455	1:06.364	82.018	б	80.421
sified								
17	Scott Greenaway	Anderson TM	5	5:37.107	1:05.096	83.615	3	80.731
51	Geoffrey Simms	F1 TM	2	2:20.985	1:08.297	79.696	1	77.214
erkarts	5							
99	Stuart Coey	Superkart PVP	9	8:49.184	58.380	93.234	4	92.571
60	Jonathan Adams	Anderson FPE	9	9:35.020	1:01.583	88.385	9	85.192
43	Brian Jones	Anderson PVP	9	9:56.311	58.362	93.263	3	82.150
sified								
27	Alan Witherow	Anderson PVP	6	5:59.709	58.674	92.767	4	90.790
2	Liam Fox	Anderson FPE	5	5:08.215	1:00.043	90.652	3	88,299
_	Richard Dewart		_					85.063
		•						76.292
75	Michael Curran	Anderson VM	-	1.11.5 15	2.10.750	70.003	0	10.232
	53 54 40 74 25 55 19 siffied 17 51 erkarts 99 60 43 siffied 27 2 72 83	54 Peter Crossen 40 Aaron Newell 74 Jonathan Bell 25 Noel Lindsay 55 Ross Witherow 19 Philip Mills diffied 17 Scott Greenaway 51 Geoffrey Simms erkarts 99 Stuart Coey 60 Jonathan Adams 43 Brian Jones diffied 27 Alan Witherow 2 Liam Fox 72 Richard Dewart 83 Colin Menary	STARTS STAIN CROSSEN Anderson DEA Anderson DEA Anderson DEA Anderson DEA Anderson TM Anderson IAME Anderson IAME Anderson IAME Anderson TM STATE Anderson TM STATE Anderson TM Anderson TM Anderson TM Anderson TM Anderson TM Anderson TM STATE Anderson TM Anderson FPE Anderson PVP Anderson PVP Liam Fox Anderson FPE SUperkart VM Anderson FPE Anderson FPE Anderson FPE Anderson FPE Anderson FPE Anderson FPE	Price	### Peter Crossen	### STATES STATE S	## ## ## ## ## ## ## ## ## ## ## ## ##	Serkarts Serkarts

Margin of Victory	Avg. Speed	Best Lap Tm	Best Speed	Best Lap by
39.933	92.571	58.362	93.263	43 - Brian Jones

Results provisional until the conclusion of judicial and technical matters

Orbits

Chief Timekeeper: D.Bradfield Clerk of the Course:

Live timing available at timing.rhwright.co.uk

Printed: 28/08/2021 14:14:25

~11S

www.mylaps.com



Superkarts Kirkistown 500 MRCI 1.512 miles Race 2 (R9) 28/08/2021 13:15 Race (8:00 Time) started at 14:04:02

Lap	Lap Tm	Diff	Time of Day	Lap	Lap Tm	Diff	Time of Day
	•			7	1:05.875	+7.513	14:11:24.420
9) Stuart	Coey			8	1:10.736	+12.374	14:12:35.156
1	1:00.263	+1.883	14:05:02.626	9	1:23.491	+25.129	14:13:58.647
2	58.861	+0.481	14:06:01.487	(25) Nool	Lindagy		
3	58.630	+0.250	14:07:00.117	(25) Noel	1:08.443	+3.311	14:05:14.680
4 5	58.380 58.380		14:07:58.497 14:08:56.877	2	1:06.399	+1.267	14:06:21.079
6	58.520	+0.140	14:09:55.397	3	1:05.307	+0.175	14:07:26.386
7	58.627	+0.247	14:10:54.024	4	1:05.132		14:08:31.518
8	58.538	+0.158	14:11:52.562	5	1:06.190	+1.058	14:09:37.708
9	58.958	+0.578	14:12:51.520	6	1:05.546	+0.414	14:10:43.254
				7	1:05.741	+0.609	14:11:48.995
53) Alan C	rossen			8	1:05.543	+0.411	14:12:54.538
1	1:04.257	+2.036	14:05:10.009				
2	1:03.451	+1.230	14:06:13.460	(55) Ross	1:25.816	.00010	44.05.04.705
3	1:02.730	+0.509	14:07:16.190	2	1:25.816	+22.813 +1.012	14:05:31.785
4	1:02.574	+0.353	14:08:18.764	3	1:03.491	+0.488	14:06:35.800 14:07:39.291
5	1:03.093	+0.872	14:09:21.857	4	1:03.003	10.400	14:08:42.294
6 7	1:02.330 1:02.669	+0.109 +0.448	14:10:24.187 14:11:26.856	5	1:03.410	+0.407	14:09:45.704
8	1:02.376	+0.155	14:12:29.232	6	1:04.514	+1.511	14:10:50.218
9	1:02.221	.0.100	14:13:31.453	7	1:03.346	+0.343	14:11:53.564
J				8	1:03.549	+0.546	14:12:57.113
54) Peter	Crossen						
1	1:05.096	+2.653	14:05:10.841	(19) Philip			
2	1:03.738	+1.295	14:06:14.579	1	1:09.264	+2.900	14:05:16.061
3	1:03.365	+0.922	14:07:17.944	2	1:07.775	+1.411	14:06:23.836
4	1:02.778	+0.335	14:08:20.722	3	1:07.288	+0.924	14:07:31.124
5	1:02.443		14:09:23.165	4	1:06.815	+0.451	14:08:37.939
6	1:02.836	+0.393	14:10:26.001	5 6	1:06.516	+0.152	14:09:44.455
7	1:02.716	+0.273	14:11:28.717	7	1:06.364 1:06.512	+0.148	14:10:50.819 14:11:57.331
8	1:02.470	+0.027	14:12:31.187	8	1:06.460	+0.146	14:13:03.791
9	1:02.495	+0.052	14:13:33.682	0	1.00.400	10.030	14.15.05.751
40) Aaron	Newell			(27) Alan	Witherow		
40) Aa1011	1:05.204	+2.854	14:05:11.057	1	1:01.616	+2.942	14:05:03.952
2	1:03.921	+1.571	14:06:14.978	2	59.189	+0.515	14:06:03.141
3	1:03.303	+0.953	14:07:18.281	3	58.788	+0.114	14:07:01.929
4	1:02.912	+0.562	14:08:21.193	4	58.674		14:08:00.603
5	1:02.915	+0.565	14:09:24.108	5	59.636	+0.962	14:09:00.239
6	1:02.618	+0.268	14:10:26.726	6	1:01.806	+3.132	14:10:02.045
7	1:02.733	+0.383	14:11:29.459				
8	1:02.520	+0.170	14:12:31.979	(2) Liam I			
9	1:02.350		14:13:34.329	1	1:02.994	+2.951	14:05:05.511
_				2	1:00.864	+0.821	14:06:06.375
60) Jonath	ian Adams			3	1:00.043	+1 149	14:07:06.418
1	1:02.878	+1.295	14:05:05.712	4 5	1:01.191 1:02.942	+1.148 +2.899	14:08:07.609
2	1:16.940	+15.357	14:06:22.652	5	1.02.542	+2.099	14:09:10.551
3	1:02.329	+0.746	14:07:24.981	(72) Rich	ard Dewart		
4 5	1:02.237 1:02.051	+0.654 +0.468	14:08:27.218 14:09:29.269	1	1:04.529	+1.702	14:05:07.452
6	1:02.100	+0.466	14:10:31.369	2	1:03.058	+0.231	14:06:10.510
7	1:02.261	+0.517	14:11:33.630	3	1:02.827		14:07:13.337
8	1:02.143	+0.560	14:11:35.030	4	1:02.891	+0.064	14:08:16.228
9	1:01.583	. 5.500	14:13:37.356	5	1:06.048	+3.221	14:09:22.276
J							
74) Jonath	ian Bell			(17) Scott	Greenaway		
1	1:07.076	+3.700	14:05:13.123	1	1:08.606	+3.510	14:05:15.005
2	1:04.391	+1.015	14:06:17.514	2	1:06.636	+1.540	14:06:21.641
3	1:03.865	+0.489	14:07:21.379	3	1:05.096		14:07:26.737
4	1:03.771	+0.395	14:08:25.150	4	1:05.630	+0.534	14:08:32.367
5	1:03.501	+0.125	14:09:28.651	5	1:07.076	+1.980	14:09:39.443
6	1:04.407	+1.031	14:10:33.058				
7	1:04.084	+0.708	14:11:37.142	(51) Geot	frey Simms		44.05.44===
8	1:04.173	+0.797	14:12:41.315	1	1:08.297	+0.007	14:05:14.737
9	1:03.376		14:13:44.691	2	1:08.584	+0.287	14:06:23.321
10) F :				(83) Calie	Menary		
43) Brian		.0.5=1	44.05.00.015	(83) Colir	1:10.796		14:05:13.681
1 2	1:01.433	+3.071	14:05:20.945		1.10.730	•	14.00.70.001
,	1:00.384	+2.022	14:06:21.329 14:07:19.691				
_							
3	58.362	+1 540					
_	58.862 59.878 59.066	+1.516 +0.704	14:08:19.569 14:09:18.635				

Results provisional until the conclusion of judicial and technical matters

Orbits

Live timing available at timing.rhwright.co.uk

Printed: 29/08/2021 10:48:42

Chief Timekeeper: D.Bradfield

Clerk of the Course:

 $\label{eq:www.mylaps.com} \mbox{\sc Licensed to: } \mbox{\sc R.H.Wright Timing}$



Superkarts Kirkistown 500 Race 3 (R15)

Race (8:00 Time) started at 16:59:53

28/08/2021 16:30 28/08/2021 16:30

40	51 Geoffrey Simms	2 Liam Fox
10	19	20
9	25 Noel Lindsay	19 Philip Mills
•	17	18
8	74 Jonathan Bell	17 Scott Greenaway
•	15	16
7	54 Peter Crossen	55 Ross Witherow
•	13	14
6	53 Alan Crossen	40 Aaron Newell
U	11	12
5	9	10
4	7	8
_		83 Colin Menary
3	5	6
2		60 Jonathan Adams
_	3	4
1	99 Stuart Coey	43 Brian Jones
•	1	2
	POLE POSITION	

Results provisional until the conclusion of judicial and technical matters

Orbits

Clerk of the Course:

Live timing available at timing.rhwright.co.uk

Printed: 29/08/2021 10:49:52

Chief Timekeeper: D.Bradfield

Chfil

www.mylaps.com



500MRCI Kart Meeting Sorted on Laps

Kirkistown 500 MRCI 1.512 miles 28/08/2021 16:30

Race (8:00 Time) started at 16:59:53

Superkarts

Race 3 (R15)

Pos	No.	Name	Make	Laps	Total Tm	Best Tm	Best Speed	In Lap	Avg. Speed
1	99	Stuart Coey	Superkart PVP	9	8:37.475	57.065	95.383	7	94.666
2	43	Brian Jones	Anderson PVP	9	8:39.831	57.201	95.156	3	94.237
3	2	Liam Fox	Anderson FPE	9	8:40.138	56.988	95.512	7	94.181
4	83	Colin Menary	Anderson FPE	9	9:00.267	57.333	94.937	4	90.672
5	53	Alan Crossen	Anderson DEA	9	9:16.525	1:01.008	89.218	7	88.023
6	54	Peter Crossen	Anderson DEA	9	9:21.450	1:01.350	88.721	9	87.251
7	40	Aaron Newell	Anderson TM	9	9:21.618	1:01.374	88.686	9	87.225
8	74	Jonathan Bell	Anderson IAME	9	9:27.260	1:02.035	87.741	2	86.358
9	60	Jonathan Adams	Anderson FPE	9	9:29.951	1:00.133	90.516	2	85.950
10	25	Noel Lindsay	F1 TM	8	8:49.547	1:04.042	84.991	6	82.229
11	51	Geoffrey Simms	F1 TM	8	8:56.068	1:05.276	83.385	7	81.229
ot clas	sified								
NF	17	Scott Greenaway	Anderson TM	8	8:35.392	1:03.395	85.859	3	84.487
NF	55	Ross Witherow	Anderson TM	4	4:16.258	1:02.558	87.008	4	84.962
NF	19	Philip Mills	Anderson TM	2	2:20.712	1:07.822	80.254	1	77.364

Margin of Victory	Avg. Speed	Best Lap Tm	Best Speed	Best Lap by
2.356	94.666	56.988	95.512	2 - Liam Fox

Results provisional until the conclusion of judicial and technical matters

Orbits

Clerk of the Course:

Live timing available at timing.rhwright.co.uk

Printed: 28/08/2021 17:20:55

Chief Timekeeper: D.Bradfield

Africa Contraction of the Contra

www.mylaps.com



Kirkistown 500 MRCI 1.512 miles **Superkarts**

Race 3 (R15)

28/08/2021 16:30

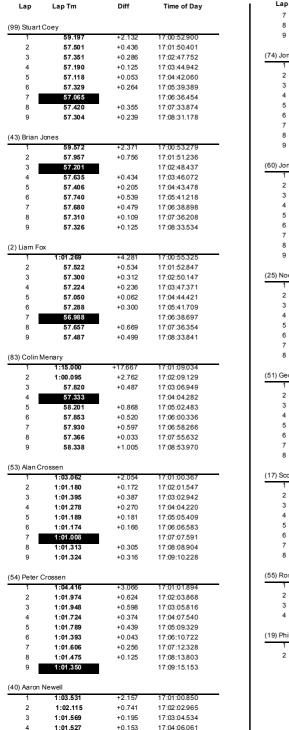
Lap

Lap Tm

Diff

Time of Day

Race	(8-00	Time)	started	at	16:59:53



Lap	Lap Tm	Diff	Time of Day
7	1:01.986	+0.612	17:07:12.247
8 9	1:01.700 1:01.374	+0.326	17:08:13.947 17:09:15.321
9	1:01.374		17:09:15.321
(74) Jonath	nan Bell		
1	1:04.551	+2.516	17:01:02.292
2	1:02.035		17:02:04.327
3	1:02.196	+0.161	17:03:06.523
4 5	1:02.247 1:02.122	+0.212 +0.087	17:04:08.770 17:05:10.892
6	1:02.122	+0.257	17:06:13.184
7	1:02.496	+0.461	17:07:15.680
8	1:02.550	+0.515	17:08:18.230
9	1:02.733	+0.698	17:09:20.963
(00)			
(60) Jonath	1:01.092	+0.959	17:00:55.281
2	1:00.133	+0.939	17:00:55.261
3	1:00.617	+0.484	17:02:56.031
4	1:23.979	+23.846	17:04:20.010
5	1:01.002	+0.869	17:05:21.012
6	1:00.987	+0.854	17:06:21.999
7	1:00.672	+0.539	17:07:22.671
8 9	1:00.643 1:00.340	+0.510 +0.207	17:08:23.314 17:09:23.654
9	1:00.340	+0.207	17:09:23.054
(25) Noel L	indsay		
1	1:08.031	+3.989	17:01:06.290
2	1:07.349	+3.307	17:02:13.639
3	1:05.731	+1.689	17:03:19.370
4 5	1:04.782 1:05.140	+0.740 +1.098	17:04:24.152 17:05:29.292
6	1:04.042	11.090	17:06:33.334
7	1:04.995	+0.953	17:07:38.329
8	1:04.921	+0.879	17:08:43.250
(51) Geoffr	1:07.669	+2.393	17:01:05.852
2	1:06.589	+1.313	17:02:12.441
3	1:08.047	+2.771	17:03:20.488
4	1:06.407	+1.131	17:04:26.895
5	1:05.832	+0.556	17:05:32.727
6	1:05.928	+0.652	17:06:38.655
7 8	1:05.276 1:05.840	+0.564	17:07:43.931 17:08:49.771
o	1.03.040	10.504	17.00.49.771
(17) Scott (Greenaway		
1	1:05.308	+1.913	17:01:03.287
2	1:03.402	+0.007	17:02:06.689
3 4	1:03.395	+0.098	17:03:10.084 17:04:13.577
5	1:03.493	+0.098	17:04:13.577
6	1:03.957	+0.562	17:06:21.669
7	1:03.691	+0.296	17:07:25.360
8	1:03.735	+0.340	17:08:29.095
(55) D	APH-		
(55) Ross 1	4.84.888	±1.764	17:01:01 804
2	1:04.322	+1.764	17:01:01.804
3	1:02.997	+0.439	17:03:07.403
4	1:02.558		17:04:09.961
		_	
(19) Philip			17:01:06.047
1 2	1:07.822	+0.576	17:01:06.017 17:02:14.415
2	1.00.000	. 0.070	

Results provisional until the conclusion of judicial and technical matters

+0.640

+0.812

17:05:08.075

17:06:10.261

Orbits

Clerk of the Course:

Live timing available at timing.rhwright.co.uk

1:01.527

1:02.186

Chief Timekeeper: D.Bradfield

Printed: 29/08/2021 10:48:54

www.mylaps.com Licensed to: R.H.Wright Timing